County of Los Angeles DEPARTMENT OF PUBLIC SOCIAL SERVICES



Congratulations on becoming a CalFresh outreach partner! First and foremost, thank you for your interest in helping to encourage the County's most vulnerable individuals and families to **#ChooseCalFresh**! Thanks to you, we are now able to create amazing change in the lives of millions of Los Angeles County residents. CalFresh helps individuals and families increase their food purchasing power, and puts healthy and nutritious food on their tables!

CalFresh also helps to improve the economy of Los Angeles County, and the entire state of California! CalFresh, formerly known as Food Stamps in California, and known federally as the Supplemental Nutrition Assistance Program (SNAP), is the cornerstone of the nation's nutrition safety net. Every \$5 in CalFresh benefits generates \$9 in local economic activity, and can lead to an increase in the number of jobs. Benefits are spent in local grocery stores, and that helps support local retailers throughout Los Angeles County!

Based on 2015 Census data, 1 in every 3 individuals whom are potentially eligible to receive CalFresh benefits in Los Angeles County, are not receiving it. You may be asking "Why aren't they applying for benefits?" A United States Department of Agriculture (USDA) report identified 19 studies that asked eligible households why they did not participate, and the major reasons reported were:

- Being unaware of SNAP or how to apply.
- Thinking they would not be ineligible.
- Wanting to avoid dependence on government assistance.
- Thinking the SNAP application or participation requirements are too burdensome.
- Feeling social stigma associated with SNAP participation.
- Believing that receiving government assistance would have a negative effect on their citizenship opportunity.

Please Use this #ChooseCalFresh Toolkit to Help Us Enroll New Customers!

As an outreach partner, you can help to educate Los Angeles County residents about CalFresh, and help those who are eligible to CalFresh apply for it. That is why we have created this toolkit for you! Inside you will find information and practical tools to help you conduct the best and most effective outreach possible. This kit includes:

- <u>Marketing print materials</u>, such as posters, flyers, and brochures, which can be shared with your customers.
- Links to <u>online media files</u>, such as images, web sliders, and videos, to be shared on your agencies' website and social media accounts.
- A <u>CalFresh Program Fact Sheet</u> to quickly reference essential program information such as Expedited CalFresh Service and Income Limits.
- <u>Geocoded listing and map</u> that provides CalFresh participation rate information about your servicing area and helps guide your outreach efforts.
- <u>Social Media Guide</u> that includes graphics, sample posts and hashtags that can be used on the three most popular platforms: Facebook, Twitter and Instagram, in addition to other platforms you may use.

We want you to become a certified CalFresh Application Assister (CAA)! CAAs are individuals trained by the Los Angeles County Department of Public Social Services to provide assistance to individuals or families who need help applying for the CalFresh Program. For more information about becoming a CAA, please see page <u>13</u> of this toolkit.

To learn more about CalFresh, please contact us at 562-908-6345. We will be glad to provide your agency with additional information and support!

#CHOOSECALFRESH

Thank you, and congratulations once again!

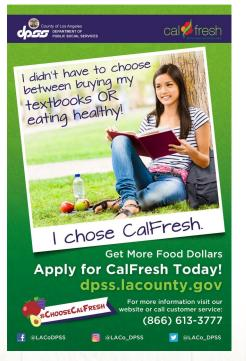
Posters

Available in 11x17", these printed posters can be displayed throughout your organization where customers are primarily serviced; to educate them about CalFresh Program in Los Angeles County, and the various social media accounts they can access to obtain more information from DPSS. Poster designs can be chosen based on the targeted outreach population*, and can be accessed by clicking their respective download links below or ordered by completing the Publication Order Form available <u>here</u>.

#CHOOSECALFRESH



Poster A (General Population) - Let's Eat LA! <u>Download</u>



Poster C (Student) - I Chose CalFresh. Download



Poster B (General Population) - Let's Eat LA! <u>Download</u>



Poster D (Family) - We Chose CalFresh. Download

Posters (cont.)



Poster E (Family) - I Chose CalFresh. Download



Poster G (Elderly) - We Chose CalFresh. Download



Download



Poster H (Veteran) - We Chose CalFresh. Download



Posters (cont.)



Poster I (Immigrants) - We Chose CalFresh. Download



Poster J (Millennials) - I Chose CalFresh. <u>Download</u>



Brochure

This informative brochure provides a brief overview of CalFresh eligibility, rules on how to apply for CalFresh benefits, as well as the various DPSS social media accounts if the customer wishes to learn more about the program. The brochure can be accessed by clicking the download link below or ordered by completing the Publication Order Form available here.



Download

CalFresh - Let's Eat LA! (Side 1)

What Should I Have

When I Apr Identification - You may bring license, an I.D. card, a health ca identification document. When I Apply?

to give your number and a numb all those persons for whom you a applying, if they have one.

For Non-U.S. Citizens – Bring a resident alien card or other proc immigration status

You May Also Need These:

Proof of Income – Pay stubs, child support orders, and benefit stateme

We didn't have to choose between paying bills OR feeding our family!

chose

We

on orders, and benefit statement of of Expenses – Rent receipt ordrage statement, utility bills phone, heat, gas/electricity water/sewage/garbage), child carr pts, child support payments, and f of other expenses.

The Golden State Advantage Card If you qualify for CalFresh, you will: Get a plastic electronic benefit transfer (EBT) card and your Personal identification Number (PIN). Your CalFresh benefits will be added to your account each month. (If you are homeless, you and your CalFresh worker will agree on how to pick up your EBT card.) Shop at any grocery store or farmers' market authorized to accept EBT cards. Swipe your EBT card, like an ATM card, in the ATM/debit/credit card machine at the checkout.

reckout. your PIN. The amount you spend a taken from your CalFresh account healthy nutritious food for you bur family, and better food for

If you are 60 years of age or older, homeless or disabled, you may be eligible to purchase prepared meals at certified restaurants in

How Do I Apply? You may apply: Online at www.dpss.lacounty.gov
 In person at your local district office



I Am An Immigrant. Can My Children And I Apply For Calfresh?

For call call to start (Sai All children born in the U.S. can get CallFresh if they qualify, no matter where their parents were born. Parents may qualify if they have a valid social security number and meet certain other guideline Parents who do not qualify themselves bit socie, for their children born

et CalFresh it will not count ag an you apply to become a citiz permanent resident of the U.S

#CHOOSECALFRESH

Eat Fruits And Vegetables And Be Active Every Day For Better Health!

For Better Health! CalFesh will stretch your food dollars. Y can buy more fruit, vegetables, and othe healthy foods for the whole family. Eating more fruits and vegetables each of can help you and your family stay health • Eat fruit with breakfast. • Eat fruits and vegetables as a snack. • Buy fresh, frozen, canned, and dried fruits and vegetables at the grocery store or farmers' market. • Place fruits and vegetables where you will see them and within easy reach. • Be active every day to help you and your farmily stay healthy.

To find out more information about CalFresh, call (866)613-3777 today!



Brochure - Let's Eat LA! (Side 2)

CalFresh

Social Media Graphics

These web graphics* can be used to enhance your social media posts and capture the attention of your audiences to inform them about CalFresh Program in Los Angeles County. For additional information about how to effectively market CalFresh on your social media account(s), please click <u>here</u> to access the Social Media Guide.



Graphic A (General Population) - Let's Eat LA! <u>Download</u>



Graphic B (General Population) - Let's Eat LA! <u>Download</u>



Graphic C (Student) - I Chose CalFresh. Download



Graphic D (Family) - We Chose CalFresh. Download



Web Sliders

These CalFresh campaign web sliders can be added to your organization's home page to inform visitors about CalFresh Program in Los Angeles County, and link them directly to the DPSS homepage where they can learn more the program, and obtain the latest news and information. Web sliders are available for download in the sample sizes below, however your organization may request a custom-sized slider by emailing your preferred dimensions to: LianaAkopyan@dpss.lacounty.gov



Web Slider A (General Population) - Let's Eat LA!

Download



Web Slider B (Family) - We Chose CalFresh.

Download



Lobby TV Monitor Graphics

These CalFresh Lobby TV Monitor Graphics can be downloaded and displayed on any TV, especially those found in lobbies or areas where your customers are waiting to be serviced. These graphics inform viewers about CalFresh Program in Los Angeles County, and the various social media site they can access to learn more the program, and obtain the latest news and information.



Web Slider A (General Population) - Let's Eat LA! <u>Download</u>



Web Slider B (Student) - I Chose CalFresh.

Download



Web Slider C (Family) - We Chose CalFresh.

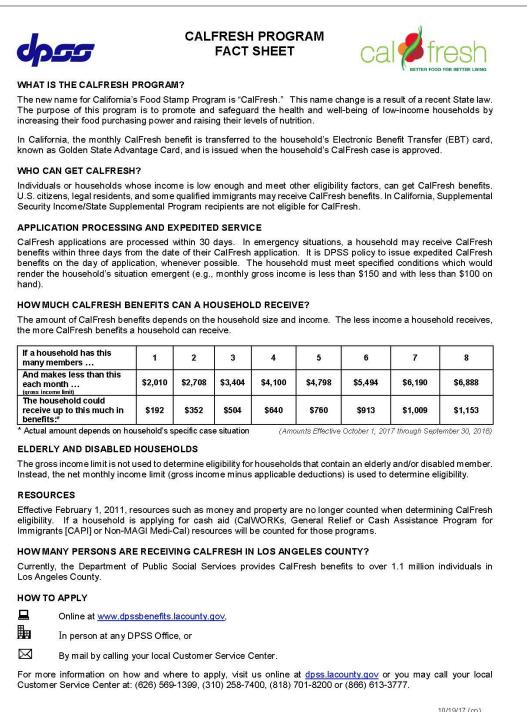
Download EchooseCalFRESH 8

Additional CalFresh Marketing Items



CalFresh Factsheet

This 1-page factsheet provides an overview of the CalFresh Program, which includes information about application processing time, income threshold, and resources. Additionally, it informs the customer about the different ways they can apply for benefits, as well as DPSS contact information if they wish to receive more information.



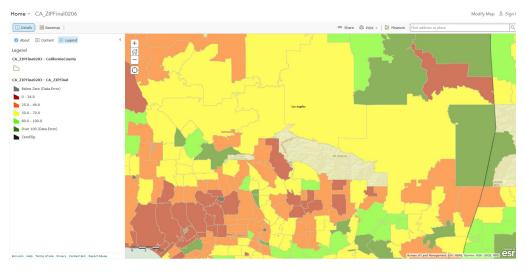
10/19/17 (cp)



Geocoding

Geocoding technology can help you identify areas local to you that have low participation rates. With this information, you are able to concentrate on the areas where outreach efforts can be most beneficial to your community. Below are various geocoding resources that you can utilize to learn more about CalFresh participation in your area.

The CalFresh Participation Rate Index (PRI)* Map allows users to view CalFresh participation rate in their area by a search via exact address, city, or zip-code.



Download

The CalFresh PRI* Map Glossary lists all abbreviations used when viewing the CalFresh PRI Map.

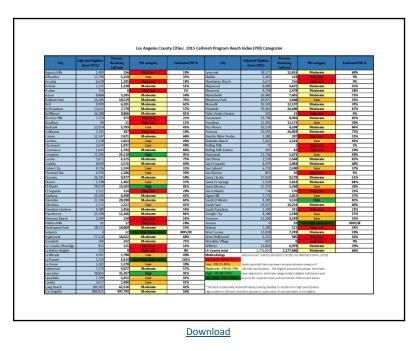
California Department of Social Services Research Services Branch			
Interactive map of CalFresh Access at ZIP code level, 2015			
zip	ZIP Code Population 5 years and over		
Pop5over EngOnly	Population 5 years and over Speak English only		
Spansh	Speak Spanish		
Chinese	Speak Chinese		
Korean	Speak Korean		
Hmong	Speak Hmong		
Vietnam	Speak Vietnamese		
Tagalog	Speak Tagalog		
PovPop	Population for whom poverty status is determined		
Under50	Persons in deep poverty (under 50 percent the federal poverty level		
Under100	Persons below poverty (under 100 percent the federal poverty leve		
Under130	Persons below 130 percent the federal poverty level		
Under200	Persons below 200 percent the federal poverty level		
TotInElg	Estimate of persons ineligible for CalFresh		
AdjDeno CalFresh	Estimate of persons eligible for CalFresh Total CalFresh recipient		
PRINEW	Program Reach Index*		
Map Date: February 3,	k <u>HERE</u> to access the web map		
	<u>Download</u>		

*The CalFresh PRI data is provided by the California Department of Social Services (CDSS) and based on 2015 data, which is the latest information available. PRI data is an estimate, and not a precise indicator of participation rate.



Geocoding (cont.)

The CalFresh PRI* Listing by City lists CalFresh participation rate information for all cities in Los Angeles County.



The **CalFresh PRI* Listing by Zip Code** lists CalFresh participation rate information by all zip codes in Los Angeles County. Additionally, the users may filter the list to only display zip codes relevant to their servicing areas.

3000 Walt 3000 Walt 3000 Plant 3000 Plant <th>Anatase Contention (1974) Strain (1974) <!--</th--><th>Narber of Astarday Lights</th><th>28,151 2,248 5,386 931 3,203 7,548 4,557 9,014 7,187 3,553</th><th>22% 91% 91% 42% 55% 55% 80% 17% 102% 29% 40% 40% 40% 40% 40% 102% 102% 102% 102% 105% 10</th></th>	Anatase Contention (1974) Strain (1974) </th <th>Narber of Astarday Lights</th> <th>28,151 2,248 5,386 931 3,203 7,548 4,557 9,014 7,187 3,553</th> <th>22% 91% 91% 42% 55% 55% 80% 17% 102% 29% 40% 40% 40% 40% 40% 102% 102% 102% 102% 105% 10</th>	Narber of Astarday Lights	28,151 2,248 5,386 931 3,203 7,548 4,557 9,014 7,187 3,553	22% 91% 91% 42% 55% 55% 80% 17% 102% 29% 40% 40% 40% 40% 40% 102% 102% 102% 102% 105% 10
3000 Walt 3000 Walt 3000 Plant 3000 Plant <th>The Color The Color The Source of the Color The Source of the Color The Source of the Color The Source of the Color The Color The Color</th> <th>1 1 207 2 2025 3 2057 3 205</th> <th>4 6511 16,042 2,052 2,052 1,052</th> <th>22% 91% 91% 42% 55% 55% 80% 17% 102% 29% 40% 40% 40% 40% 40% 102% 102% 102% 102% 105% 10</th>	The Color The Color The Source of the Color The Source of the Color The Source of the Color The Source of the Color The Color The Color	1 1 207 2 2025 3 2057 3 205	4 6511 16,042 2,052 2,052 1,052	22% 91% 91% 42% 55% 55% 80% 17% 102% 29% 40% 40% 40% 40% 40% 102% 102% 102% 102% 105% 10
3000 Bash. M. 3000 Haras R. 3000		2 2055 2 2057 3 40488 3 5587 3 5587 3 5587 3 5597 3 5557 3 5577 3 55777 3 5577 3 55777 3 55777 3 55777 3 55777 3 55777 3 55777 3 55777 3 557777 3 557777 3 5577777777777777777777777777777777777	2 1021 6 814 6 814 6 924 6 925 6 925 6 925 7 926 7	21%, 42%, 42%, 45%, 55%, 55%, 55%, 29%, 29%, 29%, 29%, 42%, 43%, 43%, 45%, 25%, 10%, 47%, 25%, 25%, 25%, 25%, 25%, 25%, 25%, 25
0000 Hassesson 0000 Hassesson 0000 Galt 00000 Galt	The Color of Laboratory For Co	14 463 16 053 16 054 17 054 17 054 17 054 17 054 17 055 17	0 881 4 501 650 0 650 0 554 0 554 0 554 0 554 0 554 0 554 0 554 0 554 0 554 1 555 0 554 1 556 1 556 2 556 2 556 2 556 2 556 2 556 2 556 2 556 2 556 2 556 2 556 2 556 3 6413	40% 42% 65% 55% 80% 17% 72% 29% 107% 40% 50% 50% 50% 50% 50% 50% 50% 50% 50% 5
0000 Koraki 0000 Koraki 0000 Kalaki 0001 Kalaki 0001 <td>and Engl (10) and Engl (10) Engl (10) Eng</td> <td>0 0000 0000000000000000000000000000000</td> <td>4 \$10 6 174 6 174 1 (152 1 (152 1</td> <td>42% 65% 55% 90% 17% 72% 29% 102% 102% 102% 50% 50% 50% 50% 10% 10% 50% 50% 50% 50% 50% 50% 50% 5</td>	and Engl (10) and Engl (10) Engl (10) Eng	0 0000 0000000000000000000000000000000	4 \$10 6 174 6 174 1 (152 1	42% 65% 55% 90% 17% 72% 29% 102% 102% 102% 50% 50% 50% 50% 10% 10% 50% 50% 50% 50% 50% 50% 50% 5
3000 Figs 1 No. 1 No	μα (b) (4) (b) (b) (b) (b) (b) (b) (b) (b) (b) (b)	3.6611 8.814 8.846 7005 3.847 7823 3.8218 3.8219 <td>10.174 16.45 17 16.45 16</td> <td>65% 55% 50% 17% 72% 29% 102% 30% 49% 50% 50% 50% 50% 50% 50% 50% 50% 50% 50</td>	10.174 16.45 17 16.45 16	65% 55% 50% 17% 72% 29% 102% 30% 49% 50% 50% 50% 50% 50% 50% 50% 50% 50% 50
0000 South A. 0001 Visition 0001	The first of the second	38 054 7355 32 379 33 379 7355 32 370 33 370 35 370	11,445 63,45 63,45 73,45 73,45 73,45 73,45 73,45 74,4574,45 74,45 74,45 74,45 74,45 74,45 74,45 74,45 74,45 74,45 74,4574,45 74,45 74,4574,45 74,45 74,45 74,4574,45 74,45 74,45 74,4574,45 74,45 74,4574,45 74,45 74,45 74,4574,45 74,45 74,45 74,4574,45 74,45 74,45 74,4574,45 74,45 74,4574,45 74,45 74,45 74,4574,45 74,45 74,4574,45 74,45 74,4574,45 74,45 74,4574,45 74,45 74,4574,45 74,45 74,4574,45 74,4574,45 74,4574,45 74,45 74,4574,45 74,4574,45 74,4574,45 74,45 74,4574,45 74,4574,45 74,4574,45 74,45 74,4574,45 74,4574,45 74,45 74,4574,45 74,4574,45 74,4574,45 74,4574,45 74,4574,45 74,4574,45 74,4574,45 74,45	55% 50% 17% 29% 102% 102% 50% 50% 50% 50% 50% 50% 50% 50
2000 Backback 2011 Sack D 2011 Sack D 2011 Cack D 2012 Cack D 2013 Cack D 2014 Cack D 2015 Cack D 2016 Cack D 2017 Cack D 2018 Cack D 2019 Cack D 2010 Cack D 2011 Cack D 2012 Cack D 2013 Cack D 2014 Cack D 2015 Cack D 2016 </td <td>Intelligination (by CLAstered Park (by CLA) entering (b) (b) (b) (b) (b) (b) (b) (b) (b) (b)</td> <td>7 1989 9 19 19 19 19 19 19 19 19 19 19 19 19 19</td> <td>6 334 1633 28 (5) 2 248 5 386 5 386 5 386 5 386 5 387 5 487 5 487 5</td> <td>80% 17% 72% 29% 102% 30% 49% 50% 50% 50% 50% 10% 50% 50% 50% 50% 50% 50% 50% 5</td>	Intelligination (by CLAstered Park (by CLA) entering (b)	7 1989 9 19 19 19 19 19 19 19 19 19 19 19 19 19	6 334 1633 28 (5) 2 248 5 386 5 386 5 386 5 386 5 387 5 487 5	80% 17% 72% 29% 102% 30% 49% 50% 50% 50% 50% 10% 50% 50% 50% 50% 50% 50% 50% 5
D011 Such fill D011 Such fill D012 Chr. C. W. D012 Chr. C. W. D012 Chr. C. W. D014 D015 D015 D016 D015 D016 D017 D016 D018 D018 D019 D018 D010 D018 D011 D018 D021 D018 D021 D018	even (Cay YL) even (3 2119 7 823 3 235 3	163 28,151 2,248 5,51 3,253 7,256 4,527 6,034 7,167 3,375 3,267 3,267 3,2755 3,2755 3,2755 3,2755 3,27555 3,27555555555555555555555555555555555555	17% 72% 28% 102% 102% 30% 49% 69% 59% 59% 59% 10% 10% 10% 50% 10% 50% 10% 50% 50% 50% 50% 50% 50% 50% 50% 50% 5
Ditt Civic C Ditt Oversity Ditt Ditt	tet (2) of 14/2015/states (25) of 14/2 iii Stagets (25) of 12/3 iiii Stagets (25) of 12/3 iiiiiiiii Stagets (25) of 12/3 iiiiiiiiiiiiiiiiiiiiiiiiiiiii	7 823 3 255 3 160 3 525 3 525 5255 5255 5255 5255 5255	2.240 5.386 931 3.253 7.548 4.557 0.014 7.187 3.563 586 13.417 7.177 7.177 7.179 2.2794 2.2794 5.099 6.413	29% 102% 30% 49% 49% 50% 50% 50% 50% 50% 50% 50% 46% 50% 46% 50% 39% 50% 50% 50% 46% 50% 46% 50% 46%
2913 Downley 2914 a.c. Ar. Ar. 2914 a.c. Ar. 2914 a.c. Ar. 2914 a.c. Ar. 2915 b.c. Ar. 2916 b.c. Ar. 2917 Description 2918 Construction 2919 Description 2910 Construction 2910 Construction 2910 Construction 2910 Construction 2910 Construction 2911 Construction 2912 Construction 2913 Construction 2914 Construction 2915 Construction 2916 Construction 2917 Construction 2918 Construction 2919 Construction 2910 Construction 2910 Construction 2910 Construction 2910 Construction 2910 Construction	an Los Aspeins (Chy d' LA) tam (Chy y d'A) tam (Chy y d	5285 3,140 6539 10,980 11,440 13,452 14,452 14,452 14,452 15,786 10,544 15,544 15,544 16,545 16,	5.386 931 3.263 7.546 4.557 9.014 7.187 3.583 3.583 3.583 3.583 3.5416 12.178 3.17 7.1,184 7.7545 2.2784 5.059 6.413	102% 30% 49% 50% 50% 50% 50% 89% 50% 2% 81% 90% 2% 18% 47% 35% 32%
Color Color <td< td=""><td>The compare Constraints of the term can be applied to the term of the term of the term of of term of the term of term of the term of term of term</td><td>3 140 6 539 1 1040 1 1040 1 1050 1 10</td><td>931 3,283 7,548 4,567 9,014 7,167 3,563 5,660 13,416 12,178 3,177 1,184 7,765 2,928 2,2754 5,059 6,413</td><td>10% 40% 60% 50% 50% 50% 80% 81% 80% 81% 80% 2% 40% 2% 18% 47% 35% 32%</td></td<>	The compare Constraints of the term can be applied to the term of the term of the term of of term of the term of term of the term of term	3 140 6 539 1 1040 1 1040 1 1050 1 10	931 3,283 7,548 4,567 9,014 7,167 3,563 5,660 13,416 12,178 3,177 1,184 7,765 2,928 2,2754 5,059 6,413	10% 40% 60% 50% 50% 50% 80% 81% 80% 81% 80% 2% 40% 2% 18% 47% 35% 32%
Disentencies Douestencies	win Lok Againi (Chy d'L) win Lok Againi (Chy d'L) en Park (Chy d'L) Caus Fark (Chy d'L) Caus Fark (Chy d'L) Caus Fark (Chy d'L) Caus Fark (Chy d'L) Againi Angelini Lingelini (Chy d'L) Caus (Chy d'L) Caus (Chy d'L) Caus (Chy d'L) win Lok Againi (Chy d'L) and (Chy d'L) win Lok Againi (Chy d	6 339 10 380 11 440 13 300 17 388 10 344 10 344 10 344 15 384 16 344 16 384 16 385 16 385	3 263 7 546 4 5507 9 014 7 187 3 580 3 580 13,416 12,178 3 77 1,184 7 7565 2 2928 2 2734 5 009 6 6,413	49% 59% 59% 50% 46% 19% 81% 90% 10% 10% 35% 47% 35% 12%
Diris Near, A. Diris Diris Diris	Start (Dy 7/ L) to A Argents (Dy 7/ L) to Argent (Dy 7/	10,980 11,449 14,442 7,788 15,049 16,544 15,748 16,54416,545 16,545 16,54516,545 16,545 16,54516,545 16,545 16,54516,545 16,545 16,54516,545 16,545 16,54516,545 16,545 16,54516,545 16,545 16,54516,545 16,545 16,54516,545 16,545 16,54516,545 16,545 16,54516,545 16,545 16,54516,545 16,54516,545 16,545 16,54516,545 16,54516,545 16,54516,545 16,54516,545 16,54516,545 16,54516,545 16,54516,545 16,54516,545 16,54516,545 16,54516,545 16,54516,545 16,54516,545 16,54516,545 16,555 16,555516,5555 16,55555555555555555555555555555	7548 4567 9014 7187 3560 3560 12,178 317 1,184 317 7,185 2,928 2,928 2,734 5,009 6,413	89% 39% 89% 50% 39% 81% 81% 81% 2% 18% 47% 35% 32%
3017 Downternet 3018 Alberto 3018 Alberto 3018 Alberto 3018 Alberto 3018 Alberto 3019 Alberto 3011 Overtein 3011 Overtein 3012 Overtein 3013 Dyöt 3014 Matter 3015 Dyöt 3016 Matter 3017 Matter 3018 Höght 3019 Höght 3010 Höght 3011 Dyöt 3012 Dyöt 3013 Dyöt 3014 Höght 3015 Dyöt 3016 Höght 3017 Höght <t< td=""><td>an Los Appeles (Cby d' LA) Table Table (Cby d' LA) Clas Fraic (Cby d' LA) Clas Fraic (Cby d' LA) et al. (Cby d' LA) et al</td><td>11.449 13.099 14.432 7.788 10.554 12.714 15.944 15.958 15.9444 15.9444 15.9444 15.9444 15.9444 15.9444 15.9444 15.9444</td><td>4 557 9 014 7,167 3,563 13,416 13,416 12,178 317 7 1,184 2,028 2,028 2,028 2,028 2,028 5,009 6,413</td><td>39% 89% 50% 39% 81% 81% 81% 2% 18% 47% 35% 32%</td></t<>	an Los Appeles (Cby d' LA) Table Table (Cby d' LA) Clas Fraic (Cby d' LA) Clas Fraic (Cby d' LA) et al. (Cby d' LA) et al	11.449 13.099 14.432 7.788 10.554 12.714 15.944 15.958 15.9444 15.9444 15.9444 15.9444 15.9444 15.9444 15.9444 15.9444	4 557 9 014 7,167 3,563 13,416 13,416 12,178 317 7 1,184 2,028 2,028 2,028 2,028 2,028 5,009 6,413	39% 89% 50% 39% 81% 81% 81% 2% 18% 47% 35% 32%
0018 Arthoneya 0018 Catabia 0019 Catabia 0010 Catabia </td <td>n Park (City of LA) City S Park (City of LA) and City Appletic (City of LA) and City Appletic (City of LA) Adapted Sector (City of LA) Sector (City of LA) Sector (City of LA) Sector (City of LA) and City of LA) Sector (City of LA) Sector (LA) Sector (LA</td> <td>14.422 7798 1528 16.544 15.944 15.944 16.149 8.447 8.447 8.647 8.647 10.558 8.491 8.647</td> <td>9014 7,187 3,553 580 13,416 12,178 317 1,194 7,585 2,038 2,038 2,038 2,038 6,019 6,019</td> <td>69% 50% 46% 81% 80% 2% 18% 47% 35% 32% 48%</td>	n Park (City of LA) City S Park (City of LA) and City Appletic (City of LA) and City Appletic (City of LA) Adapted Sector (City of LA) Sector (City of LA) Sector (City of LA) Sector (City of LA) and City of LA) Sector (City of LA) Sector (LA) Sector (LA	14.422 7798 1528 16.544 15.944 15.944 16.149 8.447 8.447 8.647 8.647 10.558 8.491 8.647	9014 7,187 3,553 580 13,416 12,178 317 1,194 7,585 2,038 2,038 2,038 2,038 6,019 6,019	69% 50% 46% 81% 80% 2% 18% 47% 35% 32% 48%
DOI:10 Countrolling DOI:10 Association DOI:11 Association DOI:12 Carl Loi DOI:13 Carl Loi DOI:14 Carl Loi DOI:15 Carl Loi DOI:16	Cash Fair (Cay of LA)Med Cay (City of LA) Fair (City of LA) Fair (City of LA) A control of Cay of LA) of City of LA) for City of LA) for City of LA) Fair (City of LA) Fair (City of LA) and City of LA)	14.422 7798 1528 16.544 15.944 15.944 16.149 8.447 8.447 8.647 8.647 10.558 8.491 8.647	7,187 3,593 358 13,416 12,178 7,585 2,978 2,978 2,978 6,009 6,413	50% 46% 39% 81% 80% 2% 18% 47% 35% 32% 48%
2020 Hanoo Hanoo Manoo Hanoo Manoo M	R Park (Doy of LA) an Los Angeles (Lay of LA) a Angeles (Lay of LA) a Angeles (Lay of LA) a Constraint (Lay Constraint) er (Coy of LA) Park (Coy of LA) en (Los Angeles (Lay La)) en (Las Angeles (Lay La)) en (Las Angeles (Lay La)) en (Las Angeles (La)) en (Las Angeles (La)) en (La))	1528 1624 12714 15344 16344 16349 8,419 8,419 8,419 8,419 10,558 10,554 8,419 10,558 10,554 10,558 10,554 10,555 1	598 13,416 12,179 317 7,585 2,595 2,595 2,595 6,009 6,413	39% 81% 96% 2% 18% 47% 35% 32% 48%
2022 Ent Ld 2022 Ext Ld 2023 Fill Ld 2023 Ext Ld 2024 Fill Ld 2024 Ext Ld 2024 Fill Ld 2024 Ext	a Angeles a Angeles (CA) of (LA) cod (CA) of (LA) cod (CA) of (LA) ex(Ca) of (LA)West Los Angeles (CA) of (LA) ark/Silvertikal (CA) of (LA) ark(Ca) of (LA)Lass Feira (CA) of (LA) ed (CA) of (LA) and Los Angeles (CA) of (LA) to Fileignis (CA) of (LA) en Chor of (LA)Westerney Hillis (CA) of (LA)	10,544 12,714 15,584 0,544 10,149 8,647 8,647 8,647 10,508 12,144	13,416 12,178 317 1,194 7,595 2,928 2,734 6,009 6,413	81% 90% 2% 18% 47% 35% 32% 48%
2020 East L4 2021 Withwhite 2025 Withwhite 2026 Startel 2027 Sifter 2028 Withwhite 2029 Softer 2020 Domital	s Anglese (Cby of LA) on (Cby of LA) an (Cby of LA) An/Cby of LA) An/Cby of LA) An/Cby of LA/Sus Feller (Cby of LA) and (Cby of LA/Sus Feller (Cby of LA) and (Cby of LA) and LOA Anglese (Cby of LA) to Heights (Cby of LA) to Of Heights (Cby of LA)	12.714 15.984 8,544 10,149 8,647 8,647 10,508 11,144	12,178 317 1,194 7,595 2,928 2,734 5,009 6,413	90% 2% 47% 35% 32% 48%
2024 Weekeese 2025 Sound 2025 2026 Sound 2020 2027 Control Control 2028 Holdput Control 2028 Holdput Control 2020 Downley Control 2020 Downley Control 2020 Market Control 2020 Particle Sound 2020 2020 Particle Sound	od (Chy of LA) (Chy of LA)West Los Angeles (Chy of LA) adx25/arctiale (Chy of LA) Park (Chy of LA)Los Feliar (Chy of LA) ed (Chy of LA) um Los Angeles (Chy of LA) to Heights (Chy of LA) to Heights (Chy of LA) to (Chy of LA/Mentemy Hills (Chy of LA)	15,984 6,544 18,149 8,447 8,614 10,508 12,144	317 1,194 7,595 2,928 2,734 5,009 6,413	2% 18% 47% 35% 32% 48%
2005 Sustation 2005 Charles 2007 Criffic 2007 Criffic 2007 Criffic 2007 Criffic 2007 Criffic 2007 Criffic 2007 District 2008 Ark 2009 District 2009 Distrit 2009 Dis	e (Cir) of LAWest Los Angeles (City of LA) wickSertalia (City of LA) Park (City of LA) ed (City of LA) m Los Angeles (City of LA) to Heights (City of LA) to Heights (City of LA)	6,544 16,149 8,447 8,914 10,598 12,144	1,194 7,595 2,928 2,734 5,009 6,413	18% 47% 35% 32% 48%
2028 Echo P 2028 Echo P 2020 Fifte 2020 Fifte 2020 Fifte 2021 Collect 2021 Collect 2021 Collect 2021 District 2020 District 2021 District 2020 Distric	ark/Skreivalae (City of LA) Plark (City of LA)Los Feliz (City of LA) ed (City of LA) win Los Angeles (City of LA) to Heights (City of LA) io (City of LA)Montemy Hills (City of LA)	16,149 8,447 8,614 10,508 12,144	7,595 2,928 2,734 5,009 6,413	47% 35% 32% 48%
2027 Cartiell, C	Park (City of LA)(Los Feliz (City of LA) ed (City of LA) in Los Angeles (City of LA) to Heights (City of LA) to Heights (City of LA) to (City of LA)	8,647 8,814 10,508 12,144	2,928 2,734 5,009 6,413	35% 32% 48%
2029 Dowitts 2029 Dowitts 2031 Mottle 2032 Boyle J 2032 Boyle J 2032 Boyle J 2032 Boyle J 2033 Boyle J 2035 Mottle 2038 Holyn 2038 Holyn 20	wn Los Angeles (City of LA) Ito Heights (City of LA) no (City of LA)Monteney Hills (City of LA)	10,508	5,009	48%
X0011 Mosters X0022 El Sere X0032 El Sere X0032 Boyle In X0034 Parlen X0035 Boyle In X0035 Parlen X0035 Parlen X0037 Parlen X0038 Holpen X0041 Eagle I X0042 Afferen X0043 Moster X0044 Moster X0045 Bol An X0046 Moster X0047 Vestol X0048 Vestol X0047 Vestol X0047 Vestol X0447 Vestol	to Heights (City of LA) no (City of LAVMonteney Hills (City of LA)	12,144	6,413	48%
2032 El Serte 2033 Bydre I 2034 Bydre I 2035 West I 2035 Park L 2035 West I 2036 Park L 2037 South I 2038 Assuba 2039 Assuba 2030 Carta 2031 South I 2032 Hydra 2034 Athens 2035 LAX A 2036 Bold A 2037 South I 2038 Bold A 2039 Venno 2039 Venno 2039 South I 2039 South I <td< td=""><td>no (City of LAVMonterey Hills (City of LA)</td><td></td><td></td><td></td></td<>	no (City of LAVMonterey Hills (City of LA)			
2003 Boyle b 2004 Park L 2006 Park L 2006 Park L 2007 Park L 2007 Park L 2007 Park L 2007 Park L 2008	Indicate of LAVMORTERY Hills (City of LA)			
XXX4 Pairson XXX5 West P XXX8 Park Li XXX8 Park Li XXX8 Park Li XXX8 Holyway XXX8 Holyway XXX8 Holyway XX00 Common XX01 Eagle A XX02 Highland XX03 Hydre F XX04 Atheres XX05 Koret XX01 Eagle A XX02 XX04 XX03 Hydre F XX04 Atheres XX05 Koret XX04 Mosert XX05 Ladors XX04 Verson XX05 Verson XX05 Verson XX04 XX04 XX05 Verson XX05 Verson XX05 Verson XX05 Verson XX06 Verson XX07 Verson <td< td=""><td></td><td>16.814</td><td>10,559</td><td></td></td<>		16.814	10,559	
2005 West P 2008 Park L 2008 Park L 2007 South 2008 Holy N 2009 Assuta 2009 Assuta 2009 Assuta 2009 Assuta 2000 Common 2004 Assuta 2004 Assuta 2004 Assuta 2004 Assuta 2004 Assuta 2004 Asthers 2004 Asthers 2004 Asthers 2005 LAX Asthers 2006 Lox Asthers 2007 Mosta 2008 West B 2009 West B 2009 West S <	City of LA)	11.078	3.091	203.90
2028 Park L1 2027 South Holyward 2028 Annual Holyward 2029 Annual Holyward 2020 Annual Holywa	airfax (City of LA)	3886	1.151	
2007 South H 2008 Holyw 2009 A Awate 2008 Common 2004 Common 2004 Common 2004 Helyw 2002 Holyw 2004 Adverse 2004 Adverse 2004 Adverse 2004 Mexet 2004 South I 2006 Bal Air 2006 Bal Air 2007 Messal 2008 Bal Air 2008 Messal 2008 Bal Air 2008 Bal Air 2	Brea (City of LA)	6,177	815	14%
2039 Aswata 2040 Common 2041 Eagle 1 2052 Higher 2054 Adhens 2056 LaXer 2057 South 1 2056 Lader 2057 Westal 2058 Verno 2059 Watts 6 2051 South 1 2052 South 1 2054 Chrvin 5005	Central (City of LA)	24,044	18,585	77%
D340 Common D341 Eagle 1 D342 Highlar D342 Highlar D342 Highlar D342 Highlar D342 Highlar D343 LAX / e D345 LAX / e D346 Mathematical Athematical Ath	od (City of LA)	8,472	3,457	
3041 Eagle 1 5042 Highland 30542 Highland 30542 Highland 30543 Hydre F 30544 Athread 3055 LAX A 3056 LAX A 3057 South 3058 West B 3056 Ladera 3058 West 0 3058 West 0 3059 West 0 3059 West 0 3050 West 0 3051 South 3058 West 0 3059 West 0 3059 West 0 3050 South 1 3051 South 1 3052 South 1 3054 Chry 1 3054 Chry 1	Vilage (City of LA)	3,051	1,507	49%
20042 Highlar 20043 Hydre II 20044 Albers 20045 LAX Ar 20045 LAX Ar 20046 Mount 20047 South I 20048 Mount 20049 Bell All 20049 Bell All 20049 Verton 20049 Verton 20049 Verton 20049 South I 20041 South I 20042 South I 20043 South I 20041 South I 20042 South I 20044 Chrvio 20044 Chrvio	roe, City of took (City of LA)	1,954	1,707	8/%
3043 Hydre N 3054 Athens 3055 LAX Ar 3046 Mourt 3048 Mourt 3048 Mourt 3048 Mourt 3048 Mourt 3048 West B 3049 Bal Air 3056 Ladera 3057 Westa 3058 Wernon 3058 Wernon 3051 South 1 3052 South 1 3052 South 1 3053 Cay Te 3054 Chevic	d Park (City of LA)	13.528	6,737	
D044 Alberts D045 LAX Ar D046 Mount D047 South D048 West B D049 Bel Air D056 Ladera D057 West B D058 Vernon D057 West B D058 Vernon D059 Watts C D081 South D082 South D083 Cay Te D084 Cay Te D084 Chevic	afk (Oty of LA)/View Pafk/Windsor Hills	8,992	8.349	83%
State Mount S047 South S047 South S048 West B S048 Bal Air S056 Ladera S057 West B S058 Vernor S058 Vernor S058 Vernor S059 Watts C S061 South S062 South S083 Cary T S084 Chevic		30,248	28,575	94%
3047 South 1 3048 West B 3049 Bel Air 3056 Ladera 3056 Westal 3056 Westal 3056 Vermon 3057 Westal 3058 Vermon 3059 Westal 3051 South 1 3052 South 1 3063 City Te 3064 Chevico	ea (City of LA)Westchester (City of LA)	5,688	1,289	23%
XX48 West B XX49 Bal Air XX56 Ladera XX57 Westal XX58 Westal XX58 Westal XX59 Watts (XX51 South 1 XX52 South 1 XX53 City Te XX54 Chevico	Dlympus (City of LA)	8,979	1,398	
0049 Bel Air 0056 Ladera 0057 Westa 0059 Wettoo 0059 Watts (0061 South (0061 South (0062 South (0063 City Te 0064 Chevico	Central (City of LA)	10.406	13,659	131%
0056 Ladera 0057 Westal 0058 Vernon 0059 Watts (0051 South 1 0062 South 1 0062 South 1 0063 City Te 0063 City Te	eventy (City of LA) Estates (City of LA)/Brentwood (City of LA)	2,284	446	
0057 Westal 0058 Vernon 0059 Watts (0061 South 1 0062 South 1 0062 South 1 0063 City Te 0064 Chevio	Heights (City of LA)	573	497	87%
0058 Vernon 0059 Watts (0051 South 1 0052 South 1 0053 City Te 0054 Chevio	(City of LA)	14.143	11.846	84%
0061 South 0 0062 South 0 0063 City Te 0064 Chevio		1,476	1,137	77%
0062 South 0 0063 City Te 0064 Chevio	City of LA/Willowbrook	17,103	15,876	83%
0063 City Te 0064 Chevio	Central (City of LA)	9,057	7,640	84%
064 Chevio	Central (City of LA)	8,952	6,765	
Chevio	race Hills (City of LA)/Rancho Park (City of LA)	13,676	10,427	224%
	s Park (City of LA)/Glassell Park (City of LA)/Mt. Washin	10.011	5,121	50%
0066 Mar Ve	ta (City of LA)	8.084	2.194	27%
0067 Centur	(City (City of LA)	191	15	8%
0018 Hollywr	ied (City of LA)	2,946		16%
0069 West H		2,556		15%
	allywood	546	41	7% 10%
	pital (Sawtelle)	420	42	10%
0304 Playa \	pital (Sawtelle) Estates & Beverly Glen (City of LA)	1,116	88	8%
	pital (Sawtelle) Estates & Beverly Gien (City of LA) ity of LA)	1,110	19.624	69%
210 Beverh	pital (Sawtelle) Estates & Beverly Glen (City of LA) Ity of LA) Isla		169	
0211 Beverb 0212 Beverb	pital (Sawtelle) Estates & Beverly Gien (City of LA) 35 of LA) 10a 10ardens/Cudahy Hill/Deverly Gien (City of LA)	28,574	270	32%

*The CalFresh PRI data is provided by the California Department of Social Services (CDSS) and based on 2015 data, which is the latest information available. PRI data is an estimate, and not a precise indicator of participation rate.



Download


Becoming a CalFresh Application Assister

With excellent customer service in mind, it is crucial to have individuals like you trained to enroll customers who are eligible to the CalFresh program. Not only are CalFresh Application Assister (CAA) trusted members of their communities, but they know the needs of the community. You are the missing link between DPSS and customers who are a.) unaware of the CalFresh Program in Los Angeles County, and b.) unaware that they are eligible to the program.

CAAs use YourBenefitsNow! (YBN) to enroll their customers. YBN is a website for Los Angeles County residents to apply for and view their benefits online. In addition to submitting their application electronically, customers can log onto YBN to obtain their current case status, upload verification, send their eligibility worker a secured message or view electronic copies of their notices. For more information about YBN, please access the YBN Fact Sheet by clicking the download link below.


When becoming a CAA, Los Angeles County DPSS will provide you in-depth YBN training, as well as various resources and tools to ensure you are prepared to effectively assist your customers. You will become knowledgeable in navigating YBN, understanding its functionality, and be able to answer any questions your customers may have.

To get started on becoming a CAA, please download the Your Benefits Now (YBN) System User Security and Confidentiality Agreement below. Once you have read and signed it, please email the completed form to <u>CalFreshOutreach@dpss.lacounty.gov</u> to receive further instructions, and information on the next steps to successfully becoming a CAA in your community! Please contact us at 562-908-6345 if you have any questions.



YBN System User Security and Confidentiality Agreement

Download



YBN Fact Sheet

Download

