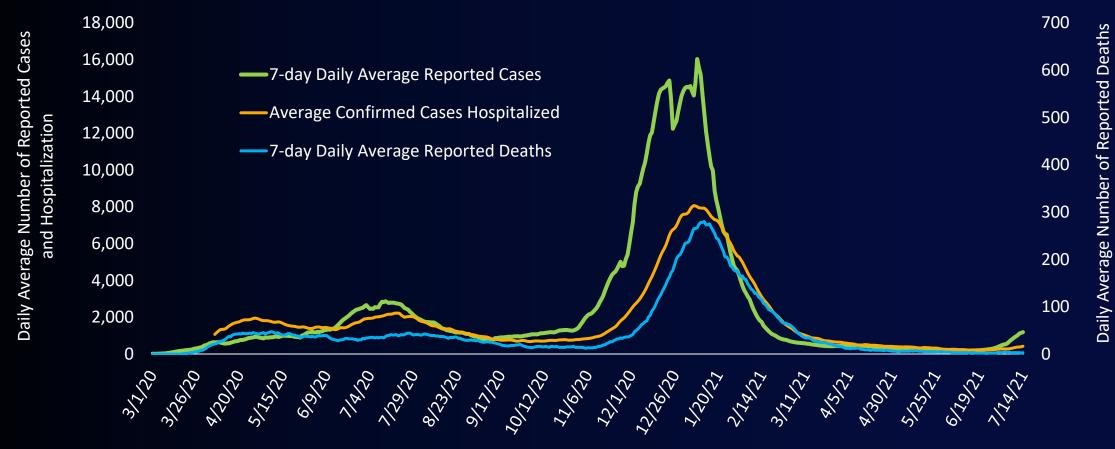
#### **Current Status**

Cases Reported Today	2,767
Total Cases	1,276,137
Total People Tested	7,213,245
Daily Test Positivity Rate	5.26%
7-Day Daily Average Case Rate	12.9 cases/100,000
<b>Currently Hospitalized</b>	645
<b>Deaths Reported Today</b>	13
Total Deaths	24,607

#### **CDC Indicators and Thresholds for Community Transmission of Covid**

INDICATOR	Low transmission	Moderate transmission	Substantial transmission	High transmission
Case rate in past 7 days	0 – 9.99	10 – 49.99	50 – 99.99	≥ 100
(Daily case rate approximation)	(0 - 1.49)	(1.5 – 6.99)	(7 – 13.99)	(≥ 14)
Test positivity	< 5.0%	5.0% – 7.9%	8.0% – 9.9%	≥ 10%

# Number of COVID-19 Cases and Hospitalizations by Episode Date and Deaths by Date of Death March 1, 2020 – July 14, 2021



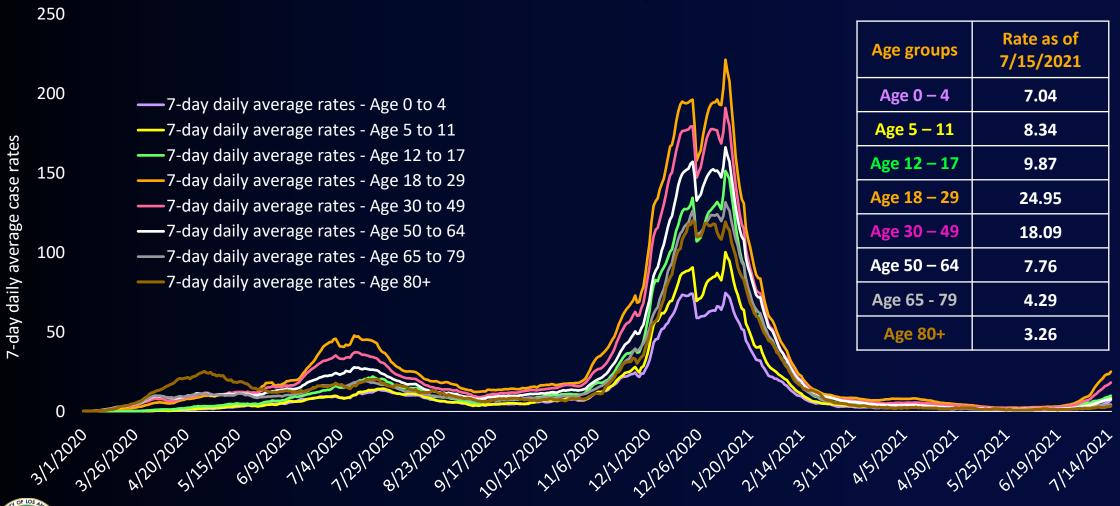


# Age-Adjusted Case, Hospitalization, and Death Rates per 100,000 People by Race and Ethnicity Over Two-Week Periods ending June 12 and July 10, 2021

	Case Incid	Case Incidence Rate Ho		ation Rate	Death Rate	
Race/Ethnicity	June 12	July 10	June 12	July 10	June 12	July 10
Black	43	<b>181</b>	8.8	<b>16.7</b>	0.7	<b>1.2</b>
Latinx	22	<b>62</b>	5.5	<b>7.5</b>	0.6	0.6
White	18	<b>1</b> 83	2.9	<b>5.3</b>	0.3	0.2
Asian	7	<b>33</b>	1.4	<b>1</b> 2.7	0.2	0.2

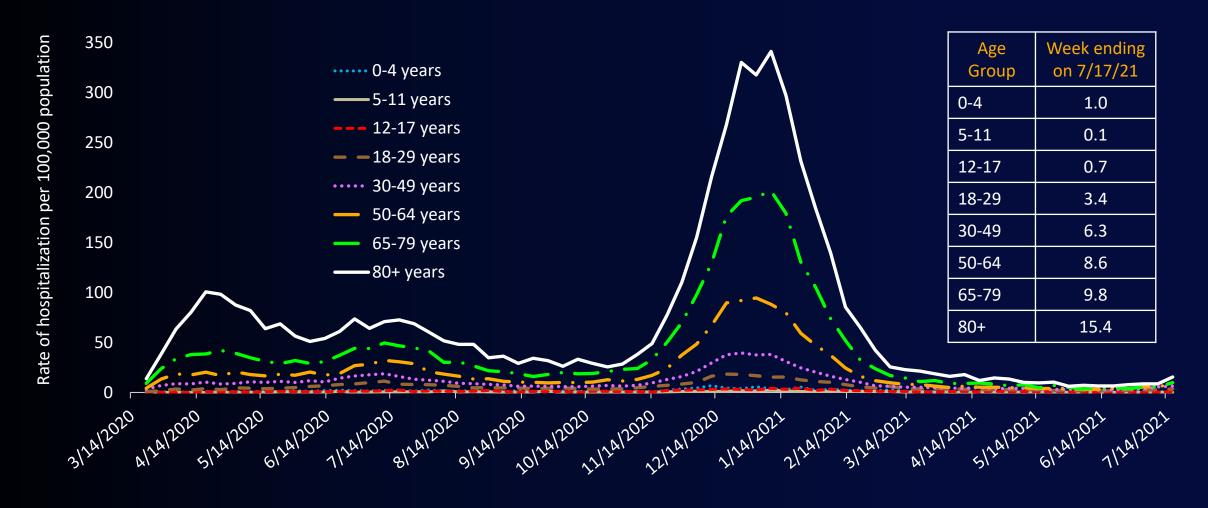


## 7-day daily average Case rates\* per 100,000 people by Age group March 1, 2020 to July 15, 2021





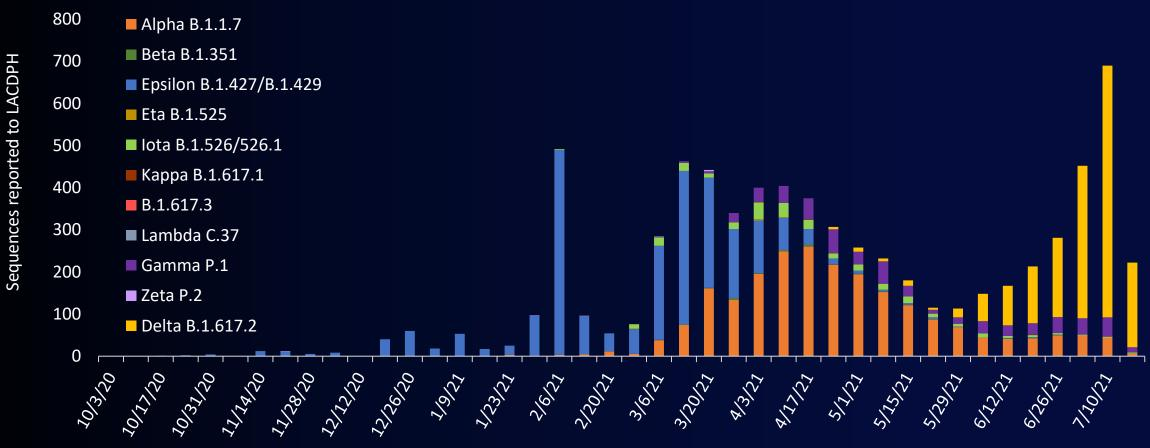
#### Weekly Rate of Hospitalization per 100,000 by Age Category, through July 17, 2021





Date of admission

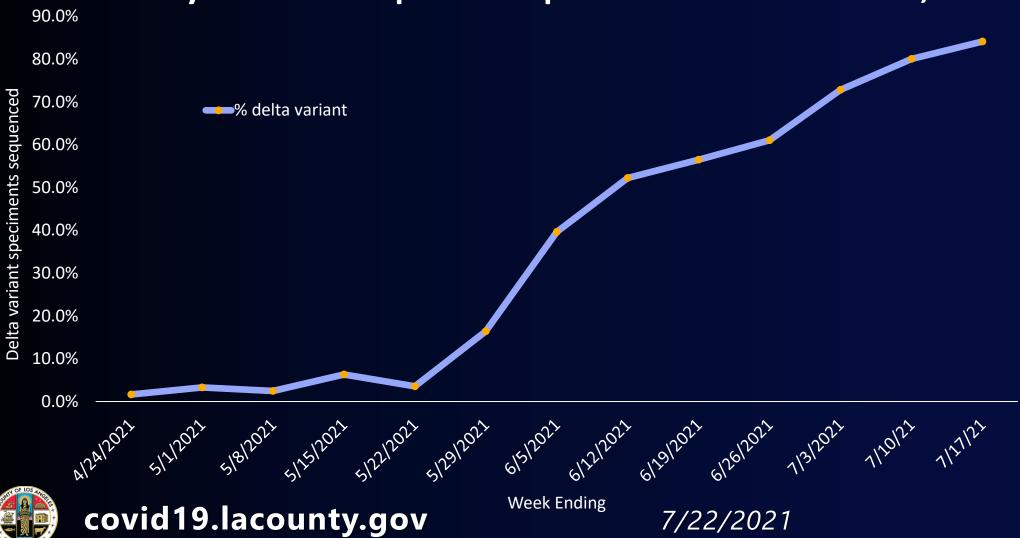
## LAC Cases Caused by Variants of Concern by Specimen Collection Date Identified by PHL and Other California Laboratories



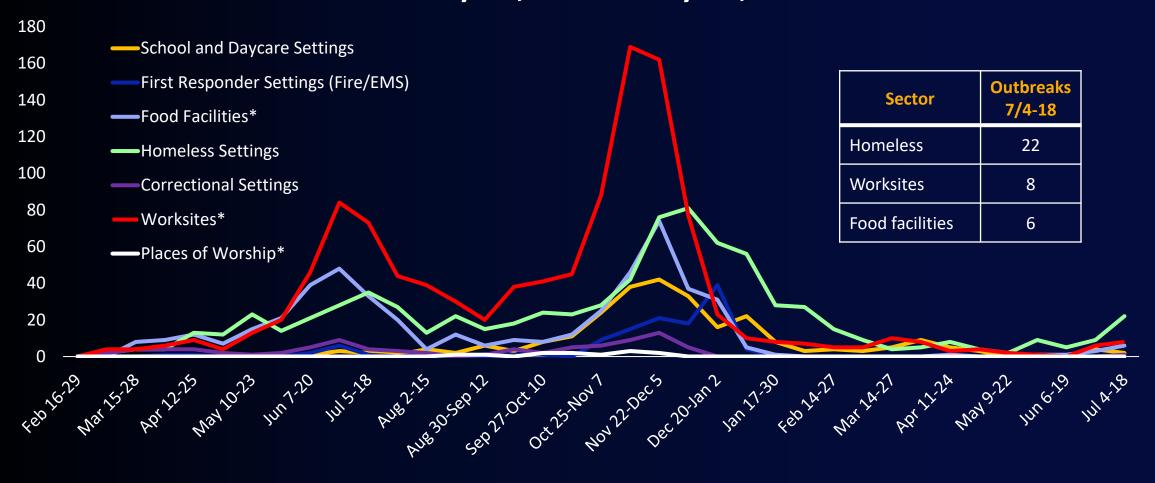


Specimen Collection Date (Week Ending)

## Percentage of Sequenced Specimens That Were Delta Variant by Week of Sequenced Specimen Collection Date, LAC



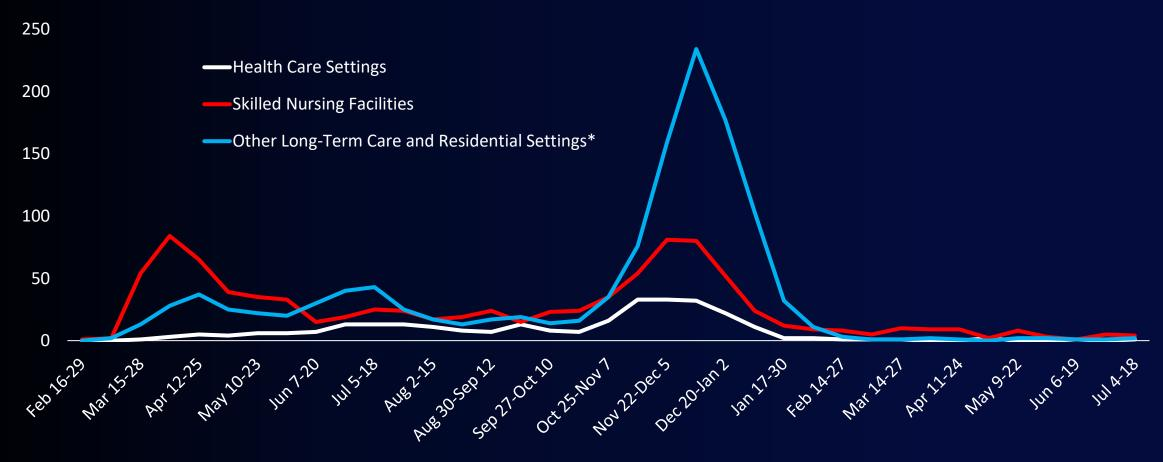
## All Non-Healthcare Outbreaks\* by Onset Date or Week Opened and Setting February 16, 2020 – July 18, 2021



\*Food facilities and worksites temporarily operated under surge criteria from mid-December to mid-March, which necessitated outbreaks with fewer than ten reported cases to be sent to Environmental Health for their follow-up. These may not be included on the trendlines above.



### All Healthcare and Long-Term Care Outbreaks\* by Onset Date or Week Opened & Setting February 16, 2020 – July 18, 2021



\*Other long-term care and residential settings implemented surge criteria in December, which raised the threshold for outbreak criteria in non-skilled nursing facility long-term care settings. These may not be included on the trendlines above.

A CORNILLO

covid19.lacounty.gov

## Comparing Skilled Nursing Facility Outbreaks in Summer 2020 and 2021

May – June, 2020 52 SNF Outbreaks

1,350 resident cases
981 staff cases

No vaccinations

2,331 cases
575 hospitalizations
333 deaths

June – July, 2021

8 SNF Outbreaks

17 resident cases
2 staff cases

~85% fully vaccinated staff and residents

19 cases1 hospitalization0 deaths



## COVID-19 Vaccinations Among LAC Residents 12+ As of July 18, 2021

<b>Total Doses Administered</b>	10,845,531
First Doses	6,013,569
Second Doses	4,831,962
<b>LAC</b> Residents with ≥1 Dose	6,052,087
LAC Residents Fully Vaccinated	5,303,696



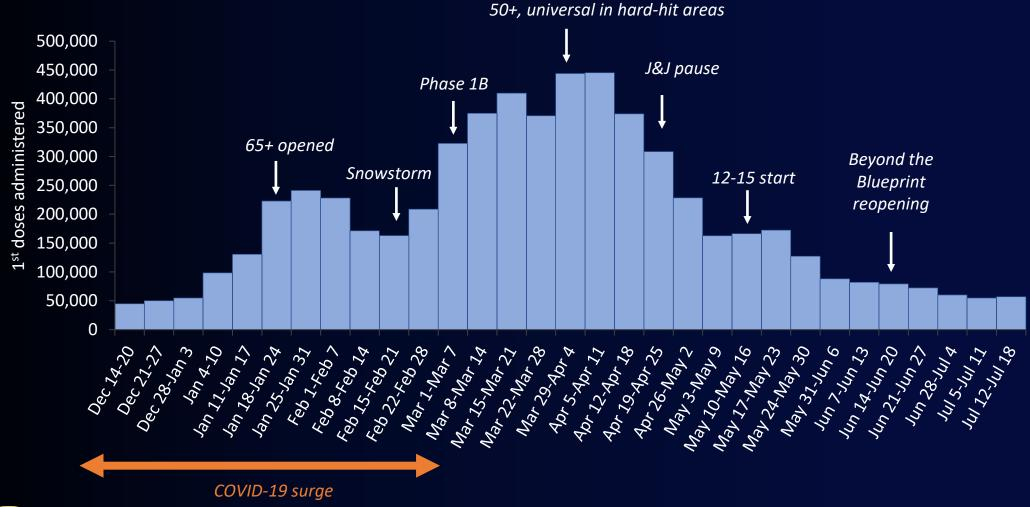
#### **Proportion of LAC Residents with ≥1 Dose by Age Group**

% LAC Residents 65+ with ≥1 Dose	88% (1,211,417)
% LAC Residents 16+ with ≥1 Dose	70% (5,835,102)
% LAC Residents 12+ with ≥1 Dose	69% (6,052,087)
% LAC Residents* with ≥1 Dose	59%

<sup>\*</sup>Out of 10,260,237 eligible and non-eligible residents, including Pasadena and Long Beach



### First Doses Administered Weekly Among All Eligible Persons





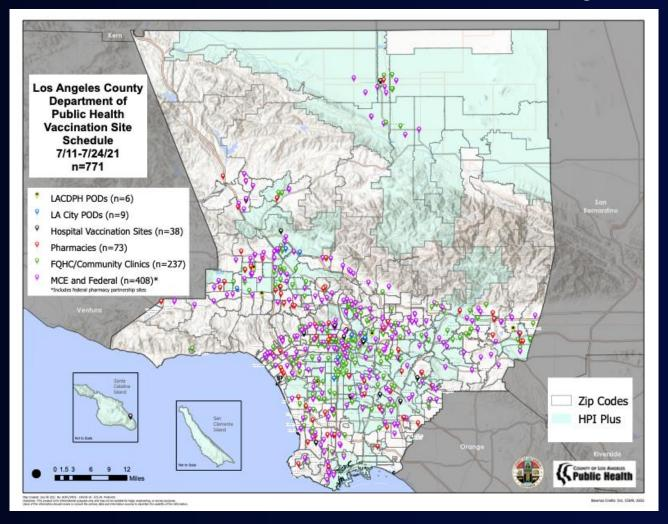
# Where Can We Close Vaccination Gaps? Percent of LA County Residents With 1 Dose of Vaccine by Age and Race/Ethnicity as of July 18th, 2021

	12-15	16-17	18-29	30-49	50-64	65-79	80+	Total (in 16+s)
Black/African American	22	29	29	40	54	69	62	46%
Latinx	31	44	44	52	67	81	61	55%
American Indian/Alaska Native*	47	55	62	69	59	70	66	64%
White	48	60	60	64	62	83	73	66%
Asian	74	83	77	74	75	85	68	77%
Total	43%	57%	58%	67%	75%	92%	78%	

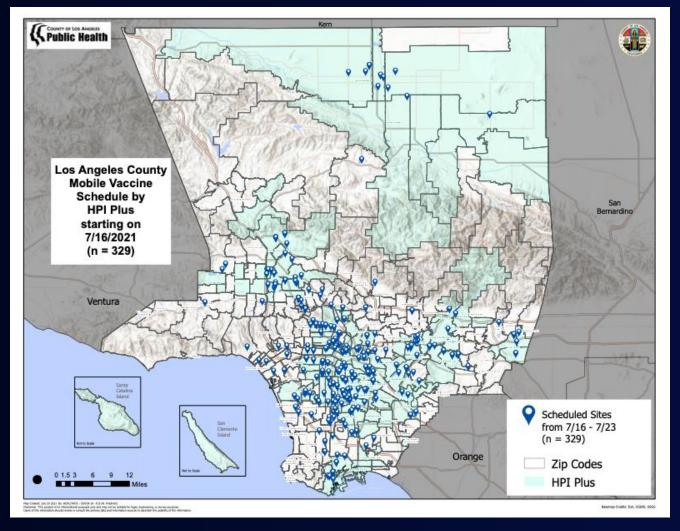
<sup>\*</sup>Likely an overestimate due to inclusion of multiracial people



### **Vaccination Sites in LA County**



### **Mobile Vaccine Units in LA County**



#### **How We Slice the Data**

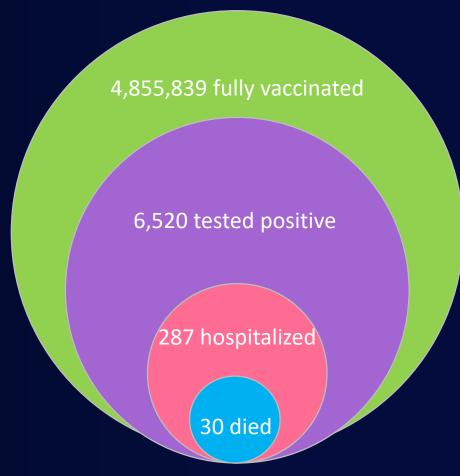
Fully vaccinated Not fully vaccinated cases hospitalizations deaths



## Covid Among Fully Vaccinated People in LAC From January 19 – July 20, 2021

#### Of fully vaccinated people:

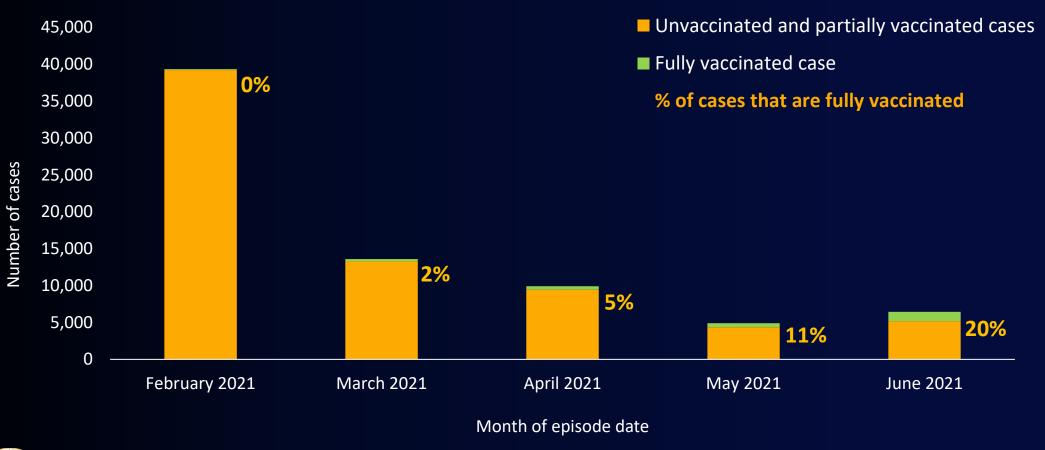
- 0.13% tested positive
- 0.0059% hospitalized for Covid
- 0.0006% died





covid19.lacounty.gov

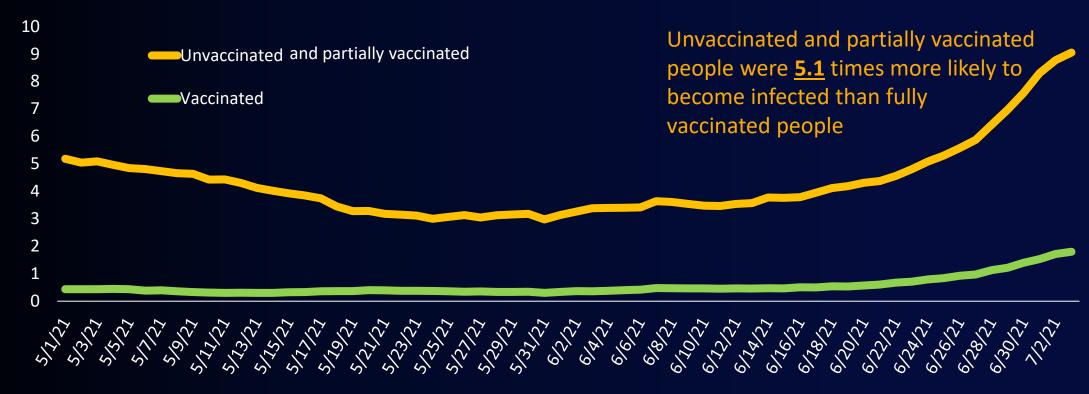
### COVID-19 Cases Among LAC Residents 16+ by Month and Vaccination Status February 1 – June 30, 2021





covid19.lacounty.gov

## Case Rate\* per 100,000 for Los Angeles County Residents\*\* by Vaccination Status, 05/01/2021 - 07/10/2021



\*Rolling 7-Day average daily crude case rate

\*\*Excluding Long Beach and Pasadena



covid19.lacounty.gov

## Monthly Rates per 100,000 by Vaccination Status Among LAC Residents June 1 – June 30, 2021

Status	Infections	Hospitalizations	Deaths
Fully vaccinated	27	2	0.1
Not fully vaccinated	125	11	0.9



### Why Wear a Mask?



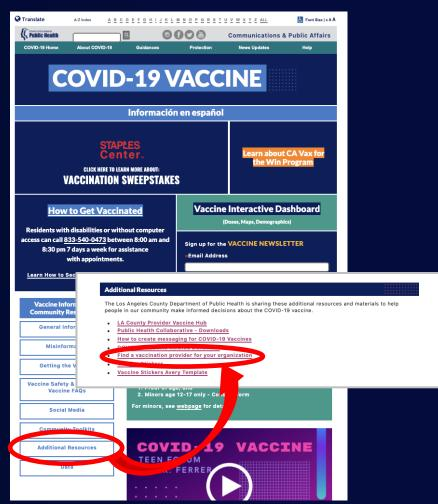
### **Getting Back to Slowing Transmission: What We Can Do**

Wear masks in indoors public settings, regardless of vaccination status, including:

- Stadium concourses
- Events at hotels or in event halls
- Houses of worship
- At private gatherings where unvaccinated or immunocompromised people are present

Encourage more people to get vaccinated:

- Increase the number of 12-17-year-olds in LAC that are vaccinated; currently only 39% have received 1 dose
- Sponsor a clinic at your worksite, house of worship, or community event; to request a mobile clinic, go to <a href="http://ph.lacounty.gov/acd/ncorona2019/vaccine/providerfinder/">http://ph.lacounty.gov/acd/ncorona2019/vaccine/providerfinder/</a>
- Get questions answered at: <a href="http://publichealth.lacounty.gov/media/Coronavirus/vaccine/resources.htm#Misinformation">http://publichealth.lacounty.gov/media/Coronavirus/vaccine/resources.htm#Misinformation</a>



### To Thank You for Getting Vaccinated



Machine Gun Kelly

**SG Lewis** 

**Neck Deep** 

**Chicano Batman** 

**Yung Bae** 

**Marc Rebillet** 

**Noah Cyrus** 

**Adam Melchor** 

**Tennis** 

**TOPS** 

The Aces

**Asknikko** 

**Blu DeTiger** 

**Caroline Polacheck** 

**Alaina Castillo** 

**Dayglow** 

The Hunna

Caribou

**Duke Dumont** 

Dabin

- Enter the sweepstakes to win entrance to one of 7 packages of concert tickets
  - 1st and 2<sup>nd</sup>-dose recipients
- Enter the sweepstakes by getting your vaccine between this Friday and next Thursday at:
  - LA County sites
  - LA City sites
  - St. John's Well Child and Family Center sites
  - More sites to come
- Go to VaccinateLACounty.com to find a location near you
- THANK YOU TO AEG AND ALL OUR VACCINATION PARTNERS!



covid19.lacounty.gov