CDC Indicators and Thresholds for Community Transmission of Covid

| INDICATOR | Low transmission | Moderate transmission | Substantial transmission | High transmission |
|---------------------------------|---------------------|-----------------------|--------------------------|----------------------|
| Case rate in past 7 days | 0 – 9.99 | 10 – 49.99 | 50 – 99.99 | ≥ 100 |
| (Daily case rate approximation) | (0 - 1.49) | (1.5 – 6.99) | (7 – 13.99) | (≥ 14) |
| Test positivity | < 5.0% | 5.0% – 7.9% | 8.0% – 9.9% | ≥ 10% |
| | | | | |

Current Status

| Deaths Reported Today | 3 |
|--------------------------------|-------------------|
| Total Deaths | 24,566 |
| Cases Reported Today | 1,537 |
| Total Cases | 1,262,578 |
| Currently Hospitalized | 406 |
| Total People Tested | 7,142,456 |
| Daily test positivity rate | 3.75% |
| 7-day daily average case rate* | 7.1 cases/100,000 |

^{*}As of 07/08/2021

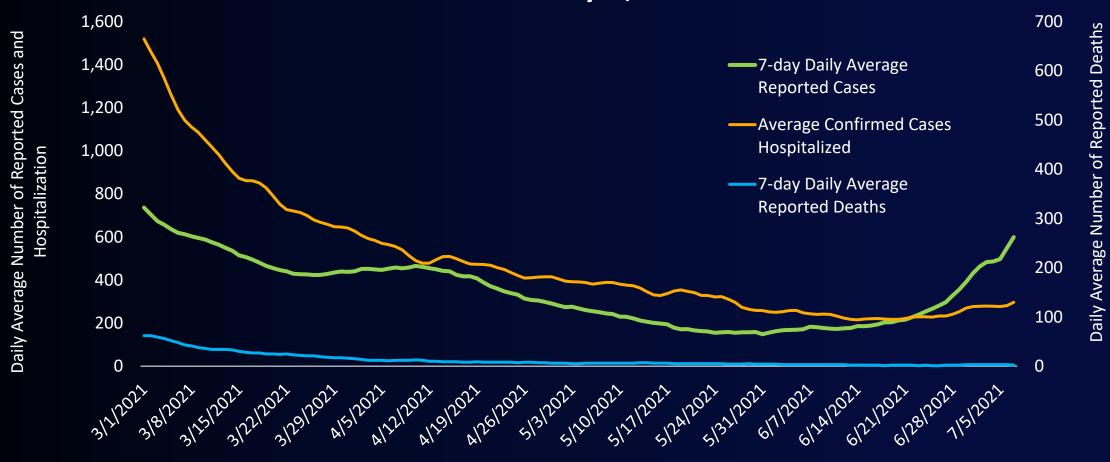


New Masking Requirement

New Health Officer Order will require masking indoors regardless of vaccination status

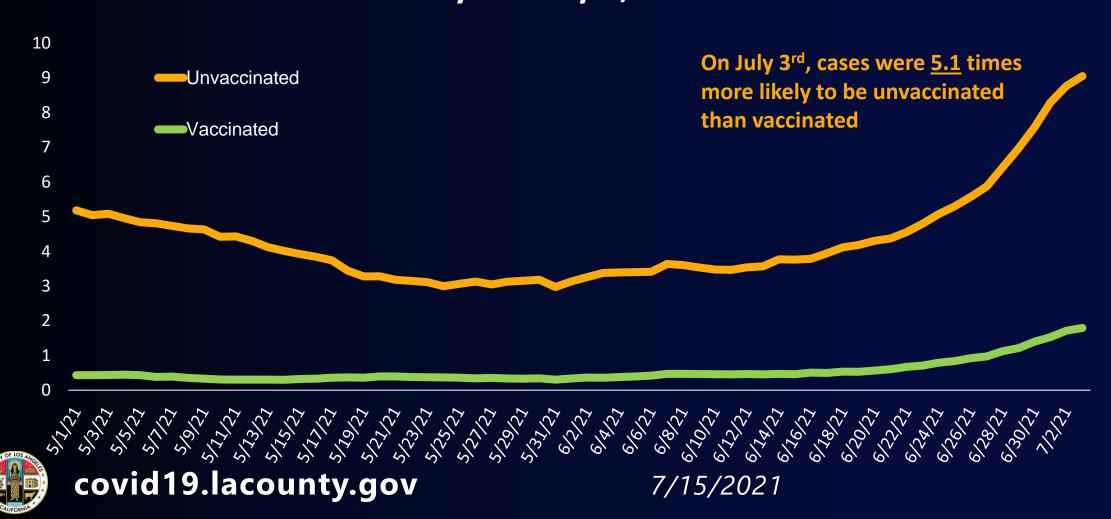
- Will go into effect at 11:59pm on Saturday night, July 17th
- Exceptions will apply (similar to masking requirements in place prior to June 15th)
- Full HOO will be on our website no later than July 16th

Daily Average Number of COVID-19 Cases and Hospitalizations by Episode Date and Daily Average Deaths by Date of Death March 1 – July 7, 2021





Unadjusted Case Rate per 100,000 for Los Angeles County by Vaccination Status May 1 – July 3, 2021

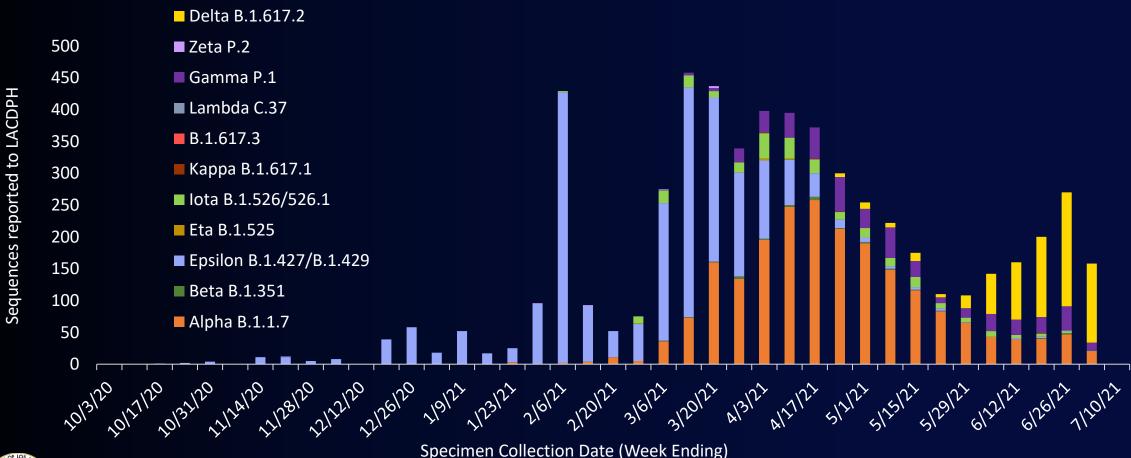


Age-Adjusted Case, Hospitalization, and Death Rates per 100,000 People by Race and Ethnicity Over Two-Week Periods ending June 5 and July 3, 2021

| | Case Incidence Rate | | Hospitaliz | zation Rate | % Vaccinated |
|----------------|---------------------|-------------|------------|-------------|--------------|
| Race/Ethnicity | June 5 | July 3 | June 5 | July 3 | July 11 |
| Black | 40 | 1 97 | 8.5 | 12.5 | 45% |
| Latinx | 21 | 1 38 | 5.9 | 6.7 | 55% |
| White | 17 | 1 39 | 3.4 | 3.2 | 66% |
| Asian | 6 | 17 | 1.8 | 2.0 | 76% |



LAC Cases Caused by Variants of Concern by Specimen Collection Date Identified by PHL and Other California Laboratories



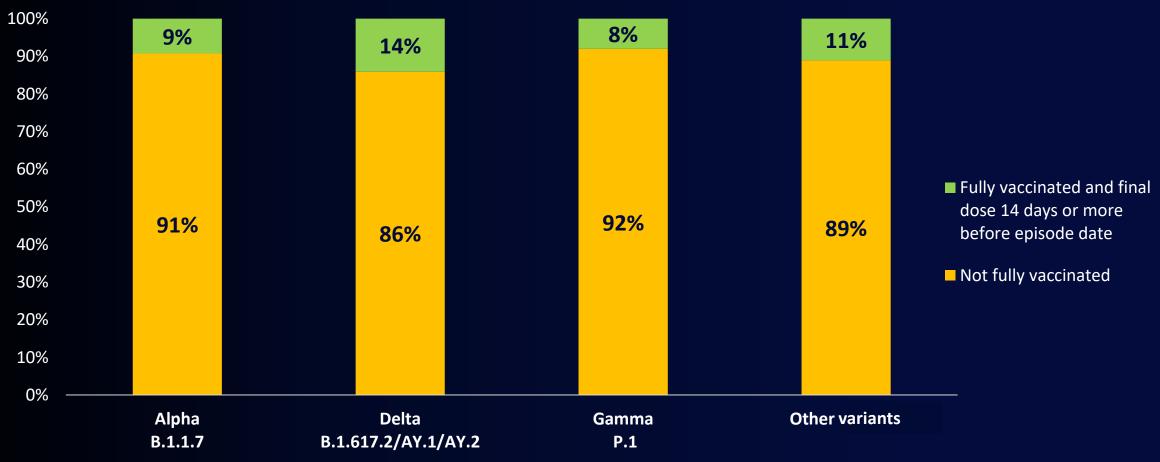


Percentage of Sequenced Specimens That Were Delta Variant by Week of Sequenced Specimen Collection Date, LAC





Post-Vaccination Infections Among LAC Cases Tested for Variants Among Specimens Collected June 2021





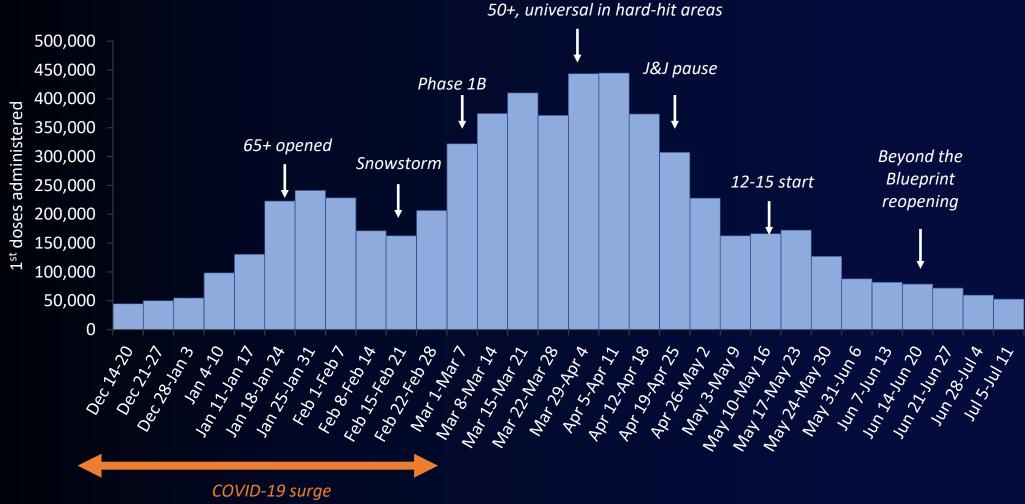
covid19.lacounty.gov

7/15/2021

COVID-19 Vaccine Update As of July 11, 2021

| Total Doses Administered | 10,712,037 |
|-----------------------------------|------------|
| First Doses | 5,948,447 |
| Second Doses | 4,763,590 |
| LAC Residents with ≥1 Dose | 5,777,184 |
| LAC Residents Fully Vaccinated | 5,067,109 |

First Doses Administered Weekly Among All Eligible Persons





covid19.lacounty.gov

7/15/2021

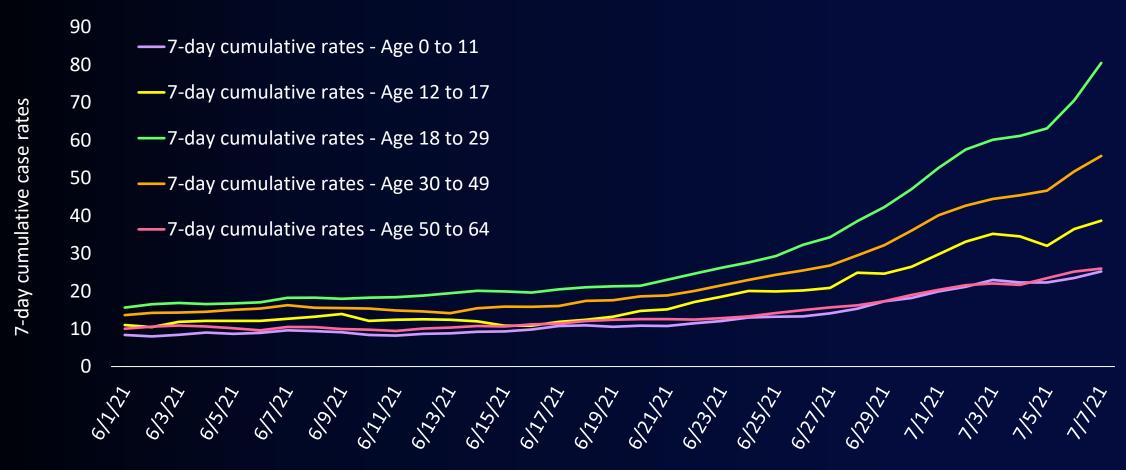
Cumulative Percent of Population Who Have Received at Least 1 Dose of Vaccine, by Week and Age Group

| Age Group | June 11, 2021 | July 11, 2021 | Relative % Increase |
|-----------|---------------|---------------|---------------------|
| 12-15 | 32% | 41% | 30% |
| 16-17 | 49% | 55% | 12% |
| 18-29 | 54% | 58% | 7% |
| 30-49 | 63% | 66% | 5% |
| 50-64 | 72% | 74% | 3% |
| 65-79 | 90% | 92% | 1% |
| 80+ | 76% | 77% | 1% |

533,159 (10%) residents were 35 days or more overdue for their second dose



7-day cumulative case rates* per 100,000 people, by Age group June 1, 2021 to July 7, 2021





Cumulative Percent of Population 16 and Older Who Have Received at Least 1 Dose of Vaccine, by Race/Ethnicity

| Race/Ethnicity | June 11, 2021 | July 11, 2021 | Relative % Increase |
|--------------------------------|---------------|---------------|---------------------|
| Black/African American | 43% | 45% | 5.3% |
| Latinx | 52% | 55% | 5.2% |
| American Indian/Alaska Native* | 60% | 63% | 5.5% |
| White | 64% | 66% | 2.3% |
| Asian | 74% | 76% | 2.8% |
| NHOPI** | 115% | 119% | 3.6% |

^{*}Likely an overestimate due to inclusion of multiracial people

^{**}NHOPI estimates not reliable due to high likelihood of inaccuracies



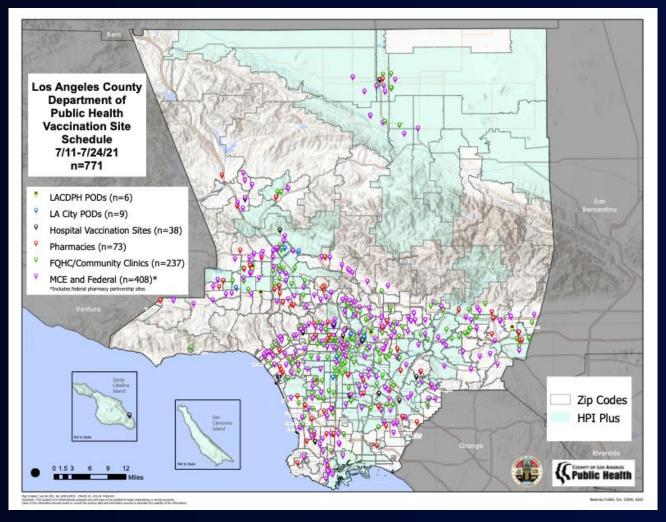
Where Can We Close Vaccination Gaps? Percent of LA County Residents With At Least 1 Dose of Vaccine as of July 11, 2021

| | 12-15 | 16-17 | 18-29 | 30-49 | 50-64 | 65-79 | 80+ |
|--------------------------------|-------|-------|-------|-------|-------|-------|-----|
| Black/African American | 20 | 27 | 29 | 39 | 53 | 69 | 61 |
| Latinx | 29 | 43 | 43 | 51 | 66 | 80 | 61 |
| American Indian/Alaska Native* | 42 | 53 | 60 | 66 | 58 | 69 | 65 |
| White | 46 | 59 | 59 | 63 | 61 | 83 | 72 |
| Asian | 71 | 82 | 77 | 74 | 75 | 85 | 68 |

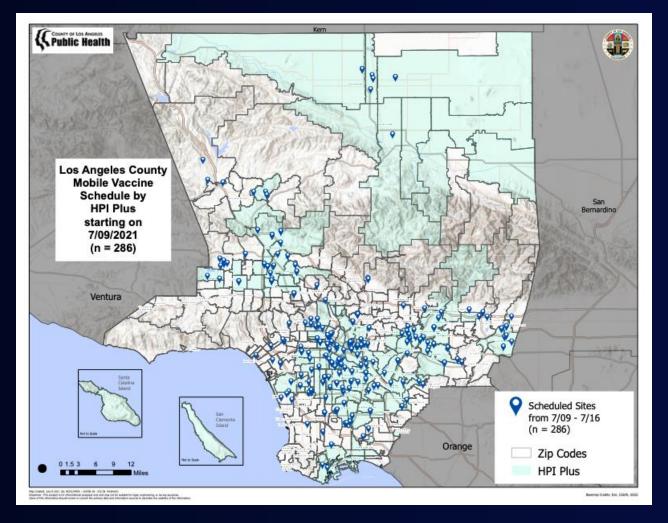
^{*}Likely an overestimate due to inclusion of multiracial people



Vaccination Sites in LA County

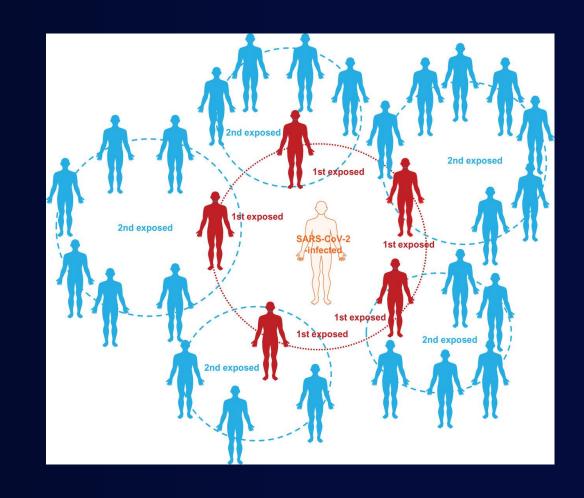


Mobile Vaccine Units in LA County



Outreach and Education Efforts

- Pilot project: vaccinating close contacts of cases engaged in contact tracing
- Thank-you gift cards for completing case investigation interviews
- Partnerships with Parks After Dark, McDonald's, YMCA, and others to bring vaccinations to community events

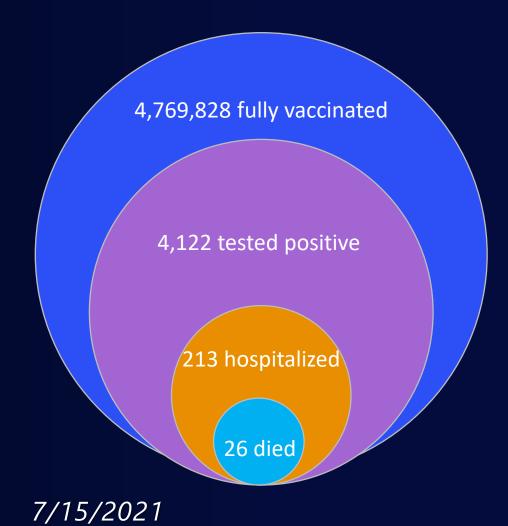




Covid Among Fully Vaccinated People in LAC As of July 13, 2021

Of fully vaccinated people:

- 0.09% tested positive
- 0.0045% hospitalized for Covid
- 0.0005% died





Protecting Children from Covid

- New K-12 guidance from state requiring everyone inside schools to wear a face covering
- The risk to children for severe illness and hospitalization is low but not zero
- Preventing transmission in children prevents transmission in adults

Planning to Vaccinate Schoolchildren with Pfizer

| | - | ő | July | 2 | 2021 | |
|-----|-----|-----|------|-----|------|-----|
| Sun | Mon | Tue | Wed | Thu | Fri | Sat |
| | | | | 1 | 2 | 3 |
| | | | 7 | / \ | 9 | |
| 11 | 12 | 13 | 14 | 1st | 16 | 17 |
| 18 | 19 | 20 | 21 | 22 | 23 | 24 |
| 25 | 26 | 27 | 28 | 29 | 30 | 31 |
| | | | | | | |

| | | Α | ugu | 2 | 2021 | |
|----|--------|----|-----|-----|------|----|
| | Mon | | | | | |
| 1 | 2 9 | 3 | 4 | 2nd | 6 | 7 |
| 8 | 9 | 10 | 11 | 12 | 13 | 14 |
| 15 | 16 | 17 | 18 | •• | 20 | 21 |
| 22 | 23 | 24 | 25 | 26 | 27 | 28 |
| 29 | 30 | 31 | | | | |
| | | | | | | |



To Thank You for Getting Vaccinated



- Enter the sweepstakes to win entrance to one of 7 sets of event tickets
 - 1st and 2nd-dose recipients
- Enter the sweepstakes by getting your vaccine between this Friday and next Thursday at:
 - LA County sites
 - LA City sites
 - St. John's Well Child and Family Center sites
 - More sites to come
- Go to VaccinateLACounty.com to find a location near you
- THANK YOU TO THE STAPLES CENTER!