Current Status

Deaths Reported Today	6
Total Deaths	24,489
Cases Reported Today	506
Total Cases	1,250,717
Currently Hospitalized	275
Total People Tested	7,035,420
Daily test positivity rate	1.2%
7-day daily average case rate*	2.19 cases/100,000

*As of 07/01/2021



covid19.lacounty.gov

Number of COVID-19 Cases and Hospitalizations by Episode Date and Deaths by Date of Death – March 1 to June 23, 2021





Age-Adjusted Case, Hospitalization, and Death Rates per 100,000 People by Race and Ethnicity Over Two-Week Periods ending May 22 and June 19, 2021

	Case Incid	lence Rate	Hospitalization Rate		Death Rate	
Race/Ethnicity	May 22	June 19	May 22	June 19	May 22	June 19
Black	39	4 6	8.4	1 9.3	1.2	0.3
Latinx	23	4 22	7.0	➡ 5.0	0.9	0.3
White	18	4 17	4.3	2.7	0.6	0.1
Asian	8	➡ 6	1.7	4 1.5	0.5	0.1



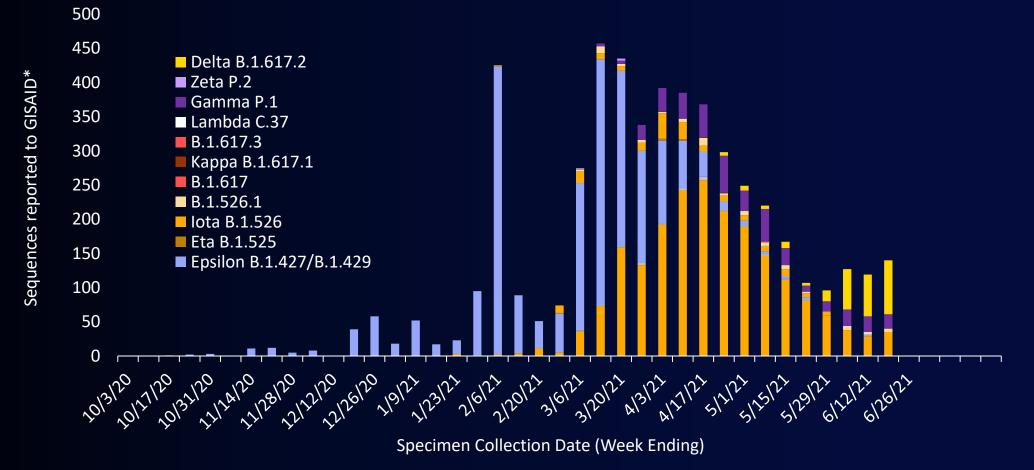
Number of Pediatric COVID-19 Cases by Episode Date, Past 7-day Daily Average, by Age Group March 1 – June 23, 2021





50

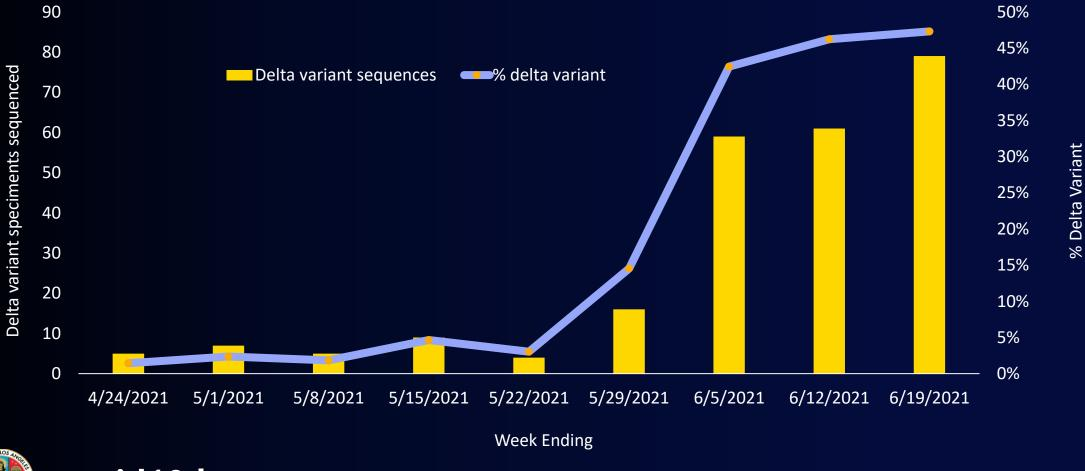
LAC Cases Caused by Variants of Concern by Specimen Collection Date Identified by PHL and Other California Laboratories



*Global Initiative for Sharing Avian Influenza Data is a public repository of influenza and SARS-CoV-2 genetic sequences from around the globe.

covid19.lacounty.gov

Percentage of Sequenced Specimens That Were Delta Variant by Week of Sequenced Specimen Collection Date, LAC





COVID-19 Vaccine Update

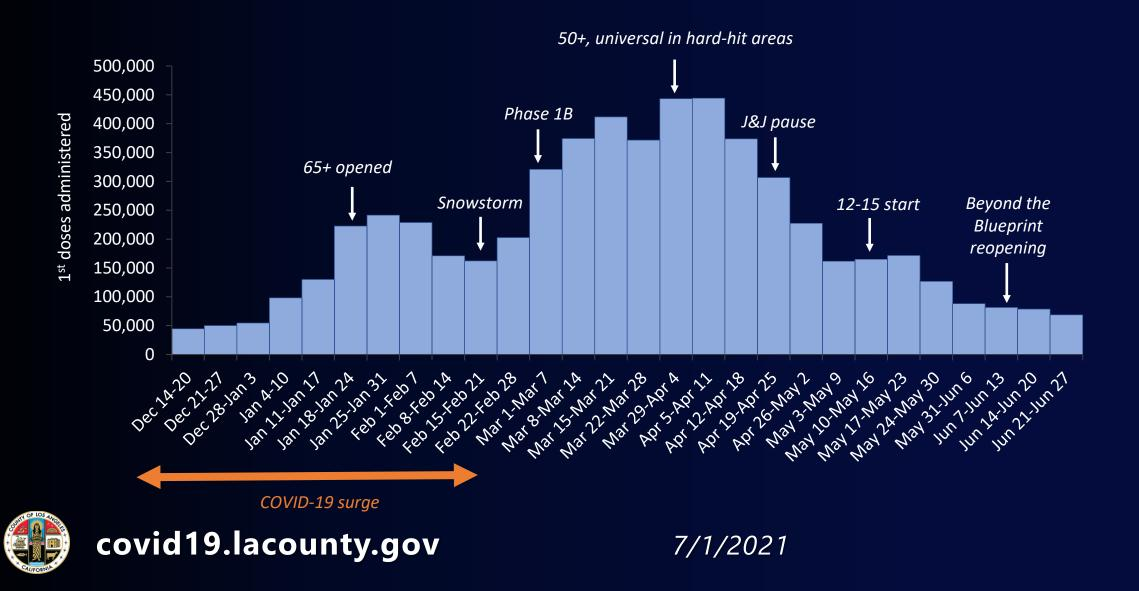
As of June 27th, 2021

Total Doses Administered	10,439,634
First Doses	5,822,499
Second Doses	4,617,135
LAC Residents with ≥1 Dose	5,670,117
LAC Residents Fully Vaccinated	4,932,785



covid19.lacounty.gov

First Doses Administered Weekly Among All Eligible Persons



Cumulative Percent of Population Who Have Received at Least 1 Dose of Vaccine, by Week and Age Group

Age Group	May 27, 2021	June 27, 2021	Relative % Increase
12-15	23%	37%	59%
16-17	45%	53%	17%
18-29	51%	56%	9%
30-49	61%	65%	7%
50-64	70%	73%	4%
65-79	89%	91%	2%
80+	76%	77%	2%



covid19.lacounty.gov

Cumulative Percent of Population Who Are Fully Vaccinated by Week and Age Group

Age Group	May 27, 2021	June 27, 2021	Relative % Increase
12-15		26%	
16-17	42%	44%	5%
18-29	47%	48%	3%
30-49	55%	56%	2%
50-64	63%	64%	1%
65-79	79%	80%	1%
80+	66%	67%	1%



covid19.lacounty.gov

Cumulative Percent of Population 16 and Older Who Have Received at Least 1 Dose of Vaccine, by Race/Ethnicity

Race/Ethnicity	May 27, 2021	June 27, 2021	Relative % Increase
Black/African American	42%	44%	6.5%
Latinx	50%	54%	7.0%
American Indian/Alaska Native*	57%	61%	7.0%
White	63%	65%	3.0%
Asian	72%	75%	4.0%
NHOPI**	112%	117%	4.5%

*Likely an overestimate due to inclusion of multiracial people **NHOPI estimates not reliable due to high likelihood of inaccuracies



covid19.lacounty.gov

Cumulative Percent of Population 65 and Older Who Have Received at Least 1 Dose of Vaccine, by Race/Ethnicity

Race/Ethnicity	May 27, 2021	June 27, 2021	Relative % Increase
Black/African American	65%	66%	2.8%
American Indian/Alaska Native*	65%	67%	3.1%
Latinx	74%	76%	2.0%
White	78%	79%	1.3%
Asian	79%	80%	1.8%
NHOPI**	149%	151%	1.7%

*Likely an overestimate due to inclusion of multiracial people **NHOPI estimates not reliable due to high likelihood of inaccuracies



covid19.lacounty.gov

Who Isn't Getting Vaccinated? Percent of LA County Residents With At Least 1 Dose of Vaccine as of June 27, 2021

	12-15	16-17	18-29	30-49	50-64	65-79	80+
Black/African American	18	26	28	38	52	68	61
Latinx	26	41	42	50	66	81	61
American Indian/Alaska Native*	38	49	58	65	56	68	65
White	43	57	58	62	60	82	72
Asian	66	79	75	73	74	85	68



Two-Week Age-Adjusted Case Incidence, Hospitalization, and Death Rates per 100,000 People and Cumulative Percent Vaccinated by Race/Ethnicity June 6 - June 19, 2021

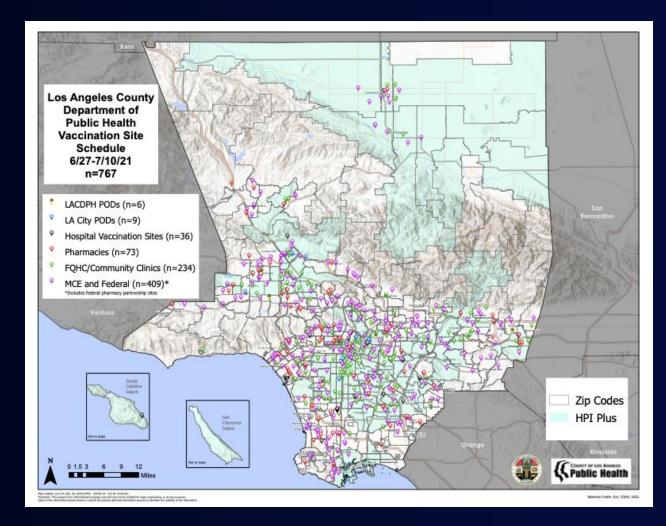
Race/Ethnicity	Case Incidence Rate	Hospitalization Rate	Death Rate	% With ≥1 Vaccine*
Black	46	9.3	0.3	44%
Latino	22	5.0	0.3	53%
White	17	2.7	0.1	64%
Asian	6	1.5	0.1	75%

*As of 6/19/21



covid19.lacounty.gov

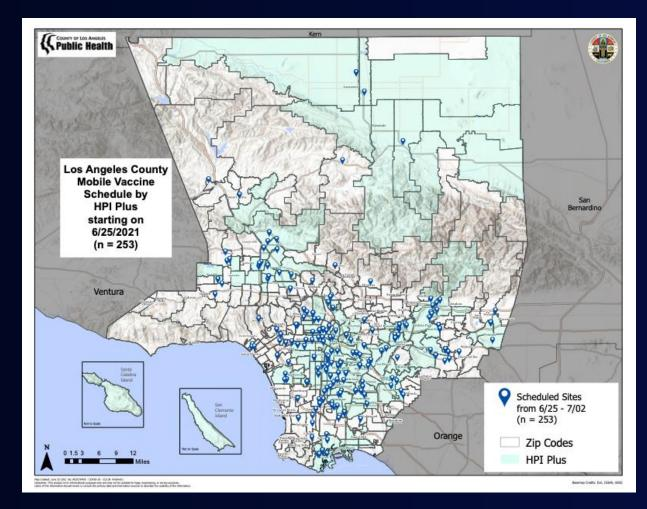
Vaccination Sites in LA County



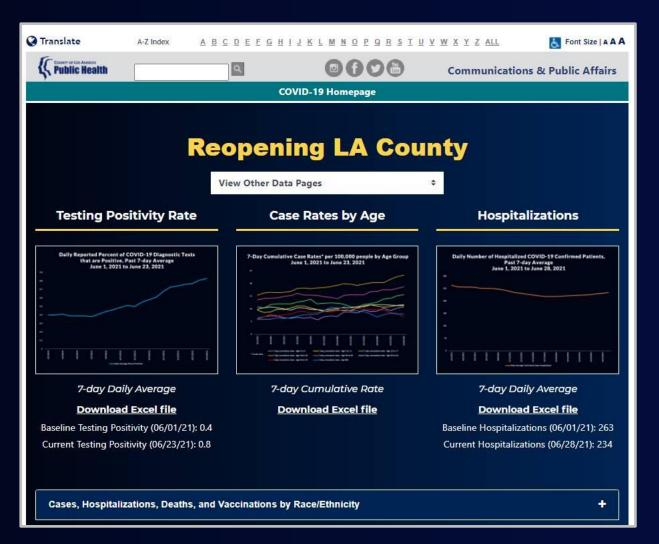


covid19.lacounty.gov

Mobile Vaccine Units in LA County







http://publichealth.lacounty.gov/media/Coronavirus/data/reopening-dashboard.htm

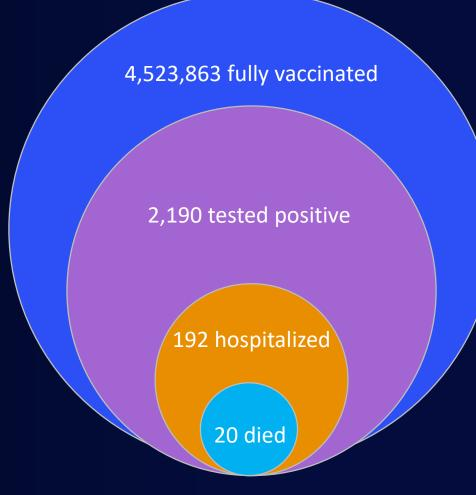


covid19.lacounty.gov

Covid Among Fully Vaccinated People in LAC

Of fully vaccinated people:

- 0.048% tested positive
- 0.0042% hospitalized for Covid
- 0.0004% died





Wear a Mask Indoors

DO choose masks that



Have two or more layers of washable, breathable fabric



Completely cover your nose and mouth

Fit snugly against the sides of your face and don't have gaps



covid19.lacounty.gov

To Thank You for Getting Vaccinated



THE HUNTINGTON *.ibrary, Art Museum, and Botanical Gardens*

Descanso Gardens





- Enter the sweepstakes to win entrance to four area botanical gardens
 - 1st and 2nd-dose recipients
- Enter the sweepstakes by getting your vaccine between this Friday and next Thursday at:
 - LA County sites
 - LA City sites
 - St. John's Well Child and Family Center sites
 - More sites to come
- Go to VaccinateLACounty.com to find a location near you
- THANK YOU TO ALL OF OUR PARTNERING GARDENS!



covid19.lacounty.gov

Celebrating the Fourth of July Safely

